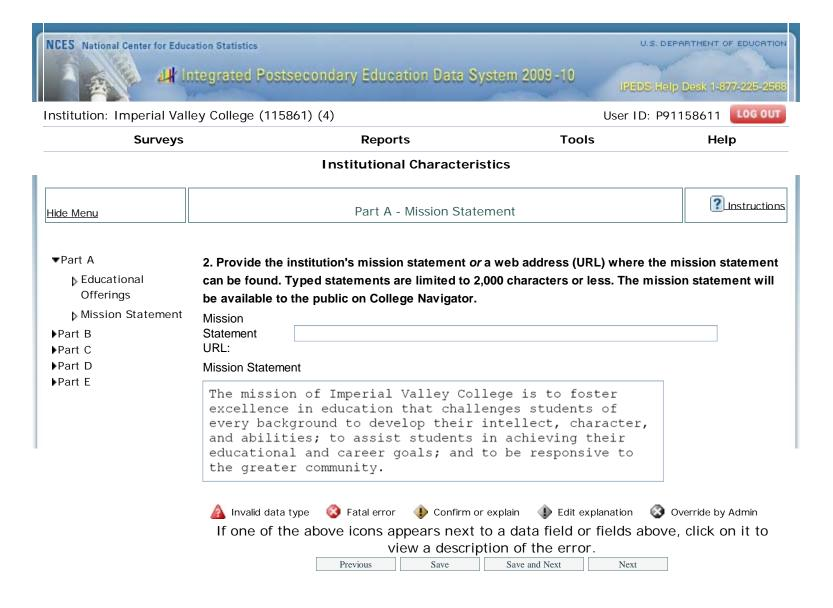
NCES National Center for Education Statistics		U.S. DEPARTMENT OF EDUCATION
Integrated I	Postsecondary Education Data System 2009-1	U IPEDS Help Desk 1-877-225-2588
Institution: Imperial Valley College	(115861) (4)	User ID: P91158611 LOG OUT
Surveys	Reports T	ools Help
	Identification	[]Instructions
 Please enter all applicable in Required fields are indicated Information may be updated IMPORTANT: Make sure to vi about your institution's webp 	with asterisks (**). at this time. ew the instructions for Institutional Characteristics	for important information
Institution Name Suggested Name Change	Imperial Valley College	
Institution Name Alias	IVC	
Physical Location	380 E. Aten Road	
City **	Imperial	
State **	California	
ZIP Code **	92251 - 0158	
Mailing Address (if different than physical) City State ZIP Code	PO Box 158 Imperial California 92251 - 0158	
General Information Telephone	760 - 352 - 8320 Ext.	
Admissions Office Web Address Financial Aid Office Web	http://www.imperial.edu/index.php?pid=41 http://www.imperial.edu/index.php?pid=360	
Address Online Application Web Address	http://www.cccapply.org/applications/CCCApply/app	
Fax		
Web Address	www.imperial.edu	
Employer ID Number (EIN) Chief Administrator Name Chief Administrator Title Chief Administrator E-Mail Address	956120642 Ed Gould President ed.gould@imperial.edu	
Update Status	Not Updated	

Save

Identification

https://surveys.nces.ed.gov/ipeds/Identification.aspx

	cy concyc (1	15861) (4)	User ID:	P91158611 LOG OU
Surveys		Reports	Tools	Help
		Institutional Characterist	ics	
lide Menu		Part A - Educational Offe	rings	Instructio
■Part A Educational Offeringe	or more]	the following types of instruction/prog	ants are offered by your ins	
Offerings Mission Statement		tion does not offer occupational, academi complete this or any other IPEDS survey.	c or continuing professional p	rograms, you are not
 Mission Statement Part B Part C 		• •		. . <i>.</i>
▶ Mission Statement ▶Part B	expected to c	complete this or any other IPEDS survey.	degree, or other formal award	. . <i>.</i>
▶ Mission Statement ▶Part B ▶Part C ▶Part D	expected to c	<u>Occupational</u> , may lead to a certificate,	degree, or other formal award ee, or diploma	. . <i>.</i>
▶ Mission Statement ▶Part B ▶Part C ▶Part D	expected to c	<u>Complete this or any other IPEDS survey.</u> <u>Occupational</u> , may lead to a certificate, <u>Academic</u> , leading to a certificate, degree	degree, or other formal award ee, or diploma ograms	. . <i>.</i>



NCES National Center for Educa		econdary Education Data S		DEPARTMENT OF EDUCATION
	cograted r color		IPEDS R	ielp Desk 1-877-225-2568
Institution: Imperial Valle	ey College (11586	61) (4)	User ID: F	91158611 LOG OUT
Surveys		Reports	Tools	Help
		Institutional Characteri	stics	
Hide Menu		Part B - Organization - Cont	rol and Level	Instructions
▶Part A	1. What is your i	nstitutional control or affiliation	?	
 Part B Control and Levels Calendar System Student Enrollment System Name Part C Part D Part E 	O Private r Select O	control Secondary control (if a district State for-profit not-for-profit independent (no religi not-for-profit religious affiliation - S	ous affiliation) pecify	
		BACCALAUREATE:		
	1	 Postsecondary award, certifie less than 900 contact or c less than 30 semester or less than 45 quarter credit 	trimester credit hours, or	academic year
	2	academic years ✓• at least 900 but less than	cate, or diploma of at least one bu 1800 contact or clock hours, o o0 semester or trimester credit 20 quarter credit hours	r
	3	Associate's degree		
	4	 Postsecondary award, certifie academic years 1800 or more contact or of 	cate, or diploma of at least two bu clock hours, or	<u>t less than four</u>

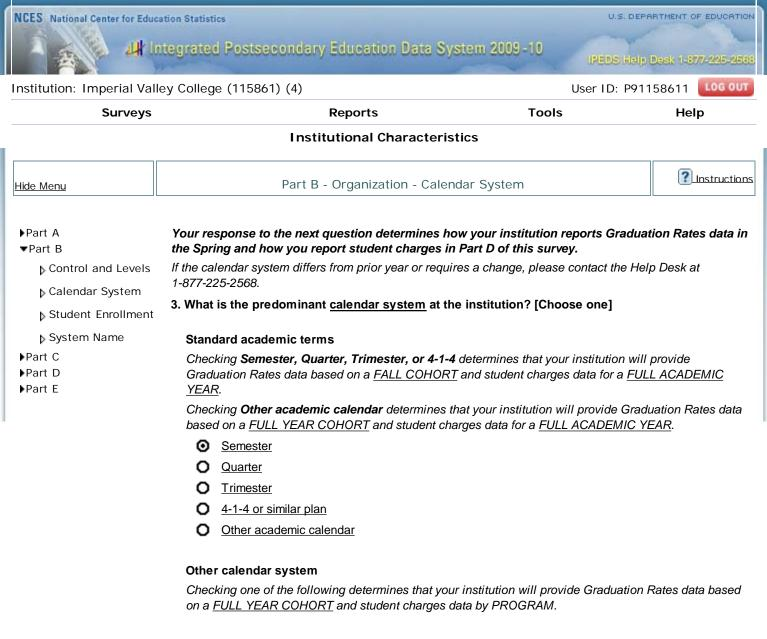
- 60 or more semester or trimester credit hours, or
- 90 or more quarter credit hours

BACCALAUREATE AND ABOVE:

- 5 <u>Bachelor's degree</u> or equivalent
- 6 Dostbaccalaureate certificate
- 7 🔲 Master's degree
- 8 Dest-master's certificate
- 17 Doctor's degree research/scholarship
- 18 Doctor's degree professional practice
- 19 Doctor's degree Other
- 12 Other (specify in box below)

You may use the space below to provide context for the data you've reported above.

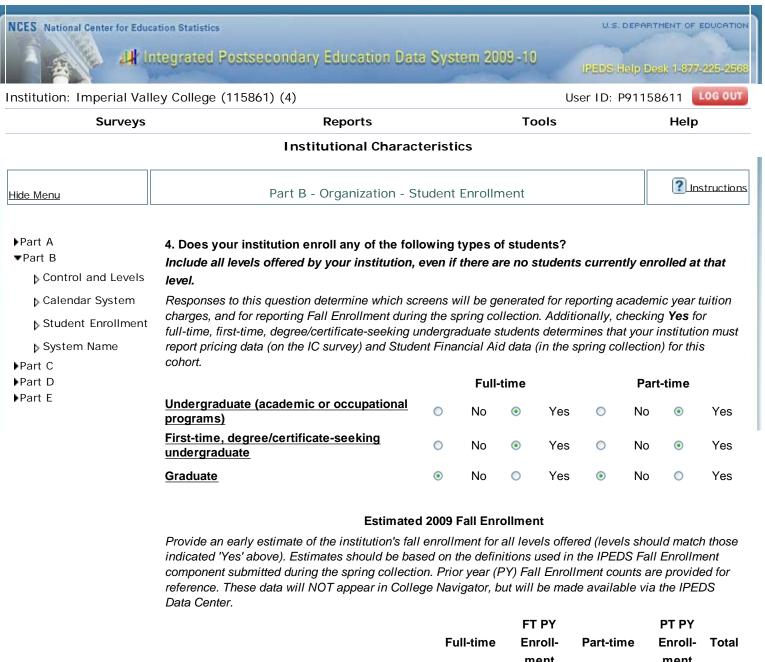
					_		
🛕 Invalid data type	🔇 Fatal error	ې Confirm oi	r explain	🜗 Edit explana	ation 🔇	Override by Admin	
If one of the al	bove icons ap	opears next	to a dat	a field or fie	elds abov	ve, click on it t	0
	vi	ew a descrip	tion of	the error.			
	Previous	Save	Save a	and Next	Next]	



- O Differs by program
- O Continuous basis (every 2 weeks, monthly, or other period)

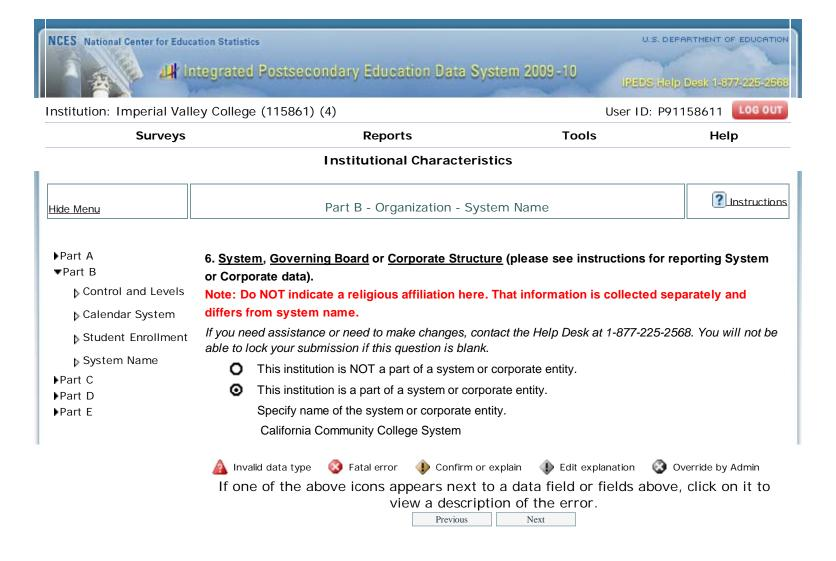
Invalid data type Setal error Confirm or explain Edit explanation Override by Admin If one of the above icons appears next to a data field or fields above, click on it to view a description of the error.

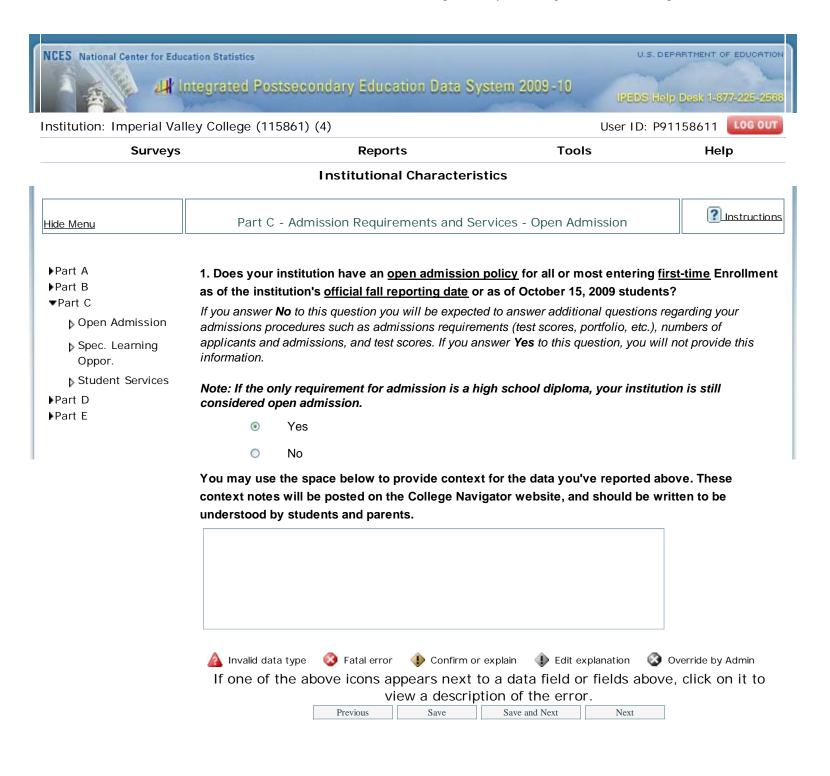
 Previous
 Next



		ment	ment	
Undergraduate (academic or occupational programs)	3,683	2,234 🌗 📑	3,376 6,222	7,059

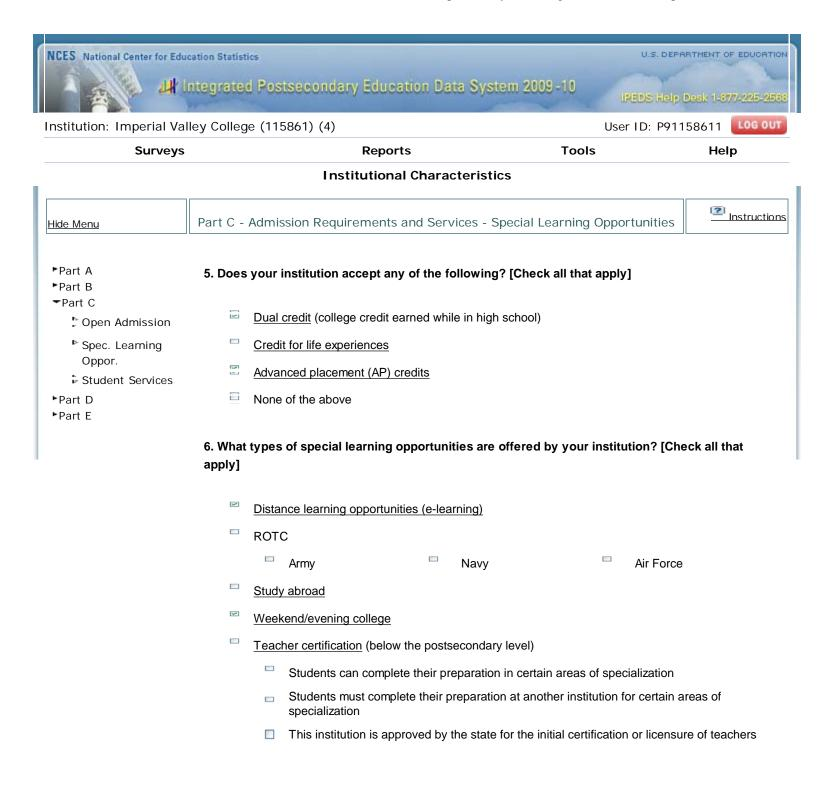
ar de	e first-time	duates, those w , ficate-seeking	/ho	554	73	5 🌗 🛛	415	5 1, I	<mark>061</mark> 969	Э
<u>Graduate</u>	<u>•</u>			0			0		(0
5. For aca	ademic yea	ar 2006-07, did ;	your institutio	n enroll a	ny <u>full-tim</u>	<u>e, first-</u>	<u>time</u> st	tudents?		
cohort in t report Gra	the spring c aduation Ra	this question, yo ollection. If you ites for the coho eking students o	answer No to ti rt year requeste	his questic ed. If you re	on, indicate eported an	e the rea y full-tin	son yo ne, first	u are not -time	required to)
0	No									
		This institution d	id not enroll full	-time, first-	time degre	e/certific	cate-se	eking stud	dents.	
		This institution w	as not in opera	tion in 200	6-07.					
۲	Yes									
Full-time (GRS <u>Col</u>		degree/certific	ate-seeking st	tudents fr	om 2006-0)7 Enrol	llment	survey	77	8
🛕 Invali	d data type	🔇 Fatal error	🜗 Confirm oi	⁻ explain	🕕 Edit ex	olanation	۲	Override b	y Admin	
If one	of the at	oove icons ap	•				above	e, click (on it to	
		vi	ew a descrip							
		Previous	Save	Save an	d Next	Nex	t			



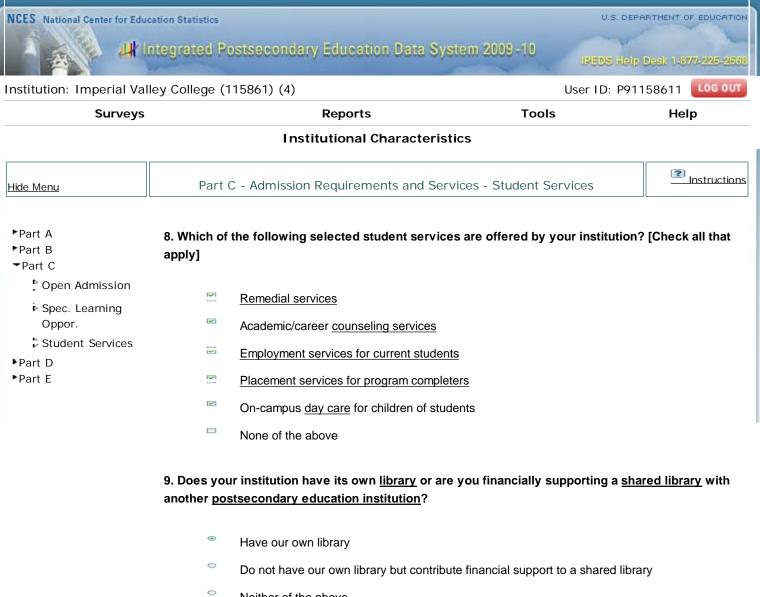


Survey Screen

https://surveys.nces.ed.gov/IPEDS/Screen.aspx?eef0edf1e0f4e4dfb8acaca1eedeede0e0e9cdeee...



None of the	above			
🛕 Invalid data type	🔇 Fatal error	🜗 Confirm or explain	Edit explanation	🐼 Override by Admin
If one of the al	oove icons ap	pears next to a dat	ta field or fields a	bove, click on it to
	vie	w a description of	the error.	
	Previous	Save Save	and Next Next	



Neither of the above

10. Indicate whether or not any of the following alternative tuition plans are offered by your institution.

> No ۲

4 %

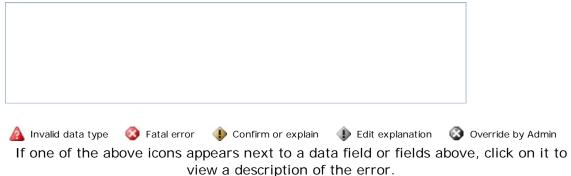
Yes	
	Tuition guarantee
	Prepaid tuition plan
	Tuition payment plan
	Other (specify in box below)

 \bigcirc

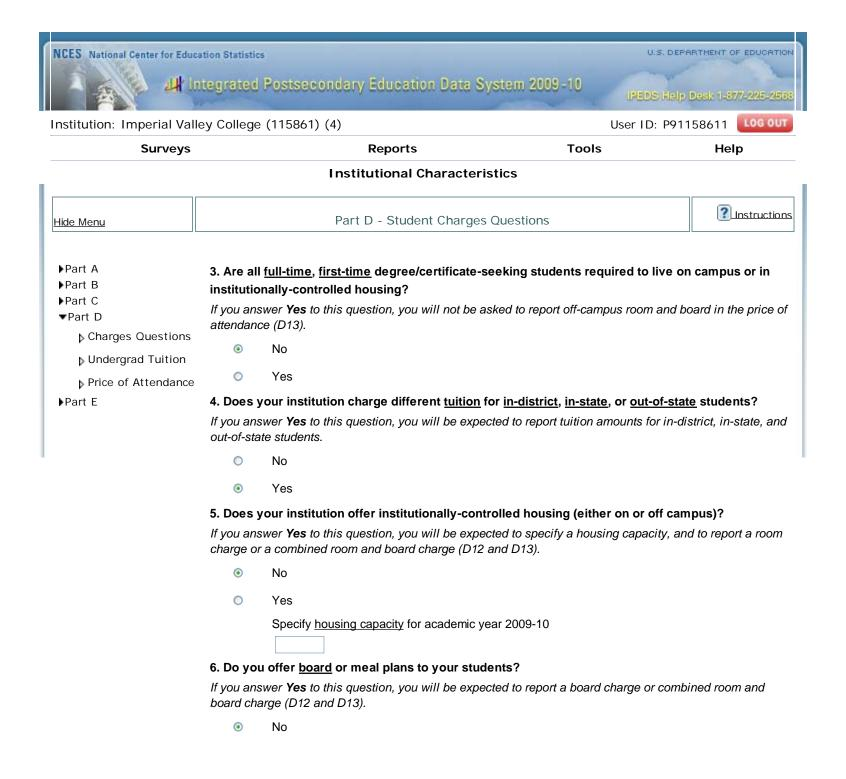
Please indicate the percentage of all undergraduates enrolled during fall 2008 who were formally registered as students with disabilities with the institution's office of disability services (or the equivalent office):



You may use the space below to provide context for the data you've reported above. These context notes will be posted on the College Navigator website, and should be written to be understood by students and parents.



	Previous	Save	Save and Next	Next
--	----------	------	---------------	------



- Yes Enter the number of meals per week in the maximum meal plan available
- Yes Number of meals per week can vary (e.g., students' charge meals against a meal card)

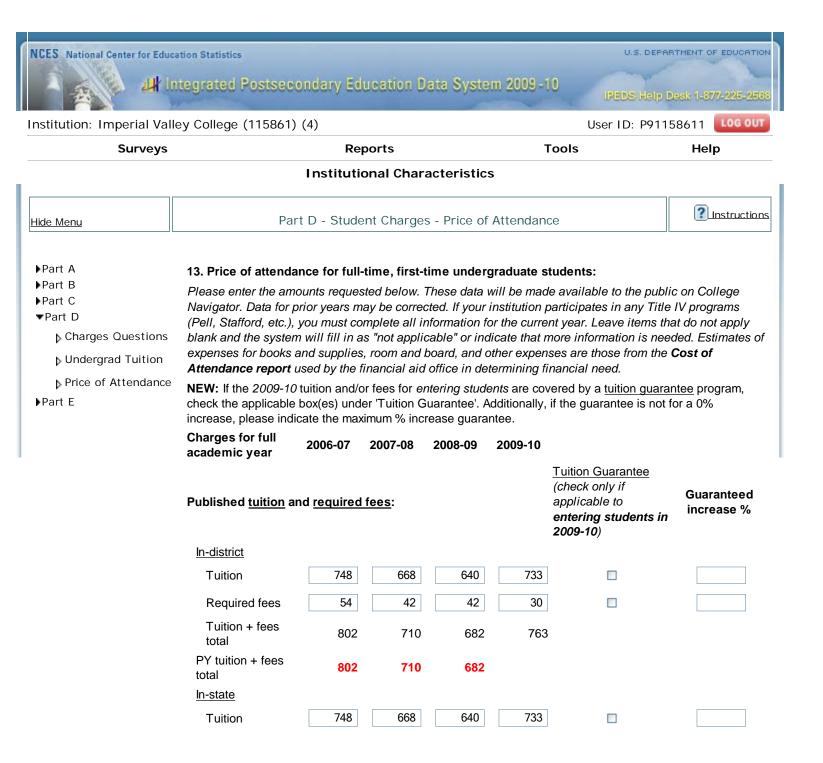
Invalid data type Setal error Confirm or explain Edit explanation Override by Admin If one of the above icons appears next to a data field or fields above, click on it to view a description of the error.

	Previous	Save	Save and Next	Next
--	----------	------	---------------	------

NCES National Center for Educa	tion Statistics tegrated Postsecondary Edu	cation Data Sys	stem 2009-10	U.S. DEPARTMENT OF EDUCATION
Institution: Imporial Vall	(11E0(1))			IPEDS Help Desk 1-877-225-2568 er ID: P91158611 L06 OUT
Institution: Imperial Valle				
Surveys	Repo	orts	Tools	Help
	Institution	nal Characterist	tics	
Hide Menu	Part D - Und	ergraduate Stude	ent Charges	2 Instructions
▶Part A ▶Part B	If the institution charges an appl	ication fee, indica	te the amount.	
Part C			Amount	Prior year
▼Part D	Undergraduate application fee		•	0 20
Charges Questions				
Undergrad Tuition	7. Charges to <u>full-time undergra</u>	<u>duate students</u> for	r the full <u>academic yea</u>	<u>ır</u> 2009-10
Price of Attendance				
▶Part E				
	In-distr	ict Prior year	In-state Prior yea	ar <u>Out-of-state</u> Prior year
	All full-time <u>undergraduates</u>			
	Average tuition	733 640		40 6,091 5,628
	Required fees	30 42	¥ 000	42 (1) 30 710
	8. Per <u>credit hour</u> charge for <u>par</u>	t-time undergradu	late students	
	<u>In-distr</u>		â	ar <u>Out-of-state</u> Prior year
	Per credit hour charge	26 20	1 26	20 216 201
	🛕 Invalid data type 🛛 🔇 Fatal erro			-
	If one of the above icons	• •		ds above, click on it to
	Previous	VIEW a descripti	ion of the error.	Next

Survey Screen

https://surveys.nces.ed.gov/IPEDS/Screen.aspx?eef0edf1e0f4e4dfb8acaca1eedeede0e0e9cdeee...



Required fees	54	42	42	30	
Tuition + fees total	802	710	682	763	
PY tuition + fees total	802	710	682		
Out-of-state					
Tuition	5,948	5,228	5,628	6,091	
Required fees	54	42	42	30	
Tuition + fees total	6,002	5,270	5,670	6,121	
PY tuition + fees total	6002	5270	5670		
Dooko ond					
<u>Books and</u> supplies	1,332	1,422	1,566	1,638	
Off campus (not with	n family):				
Off campus (not with <u>Room</u> and <u>board</u>	9,522	9,936	10,692	10,872	
		9,936 4,222	10,692	10,872 4,260	
Room and board	9,522				
<u>Room</u> and <u>board</u> <u>Other expenses</u> Room and board and other	9,522 4,060 13,582	4,222	4,024	4,260	

You may use the space below to provide context for the data you've reported above. These context notes will be posted on the College Navigator website, and should be written to be understood by students and parents.



view a description of the error.

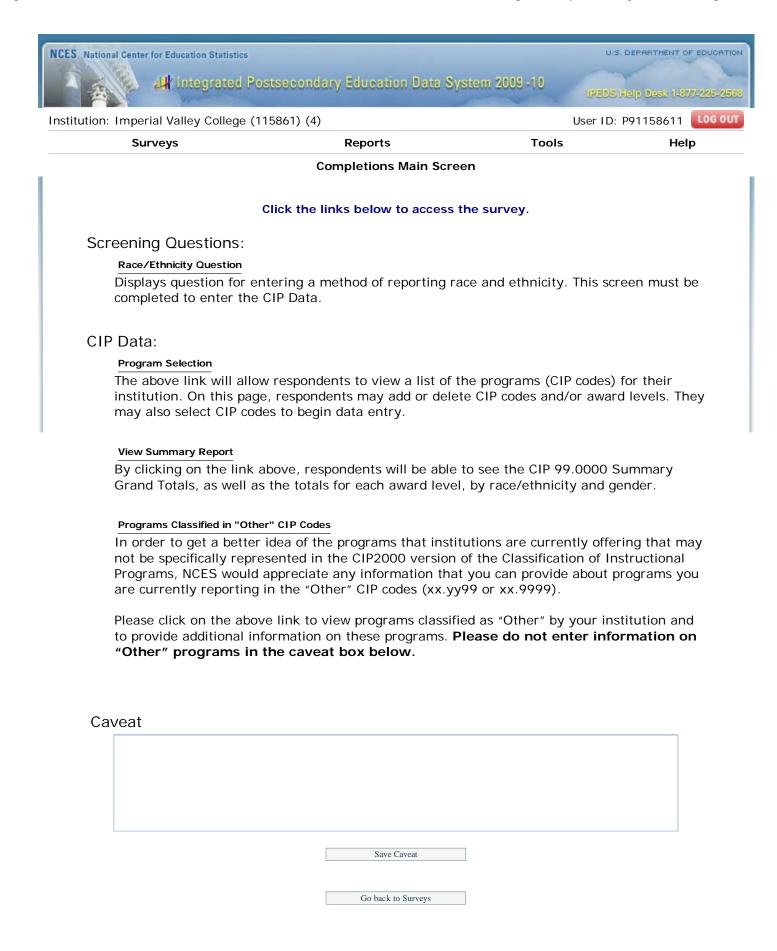
Previous Save Save and Next Next

NCES National Center for Educa		econdary	Education Data S	System 2009-10	ar	RTMENT OF EDUCATION
Institution: Imperial Valle	ey College (11586	61) (4)		Us	ser ID: P911	58611 LOG OUT
Surveys			Reports	Tools		Help
		Instit	tutional Character	istics		
Hide Menu	Pai	rt E - Addi	tional Information -	Athletic Association		Instructions
►Part A	1. Is this institut	ion a mem	ber of a national athl	etic association?		
Part B Part C	•	No				
►Part D ▼Part E	Û	Yes - (Check all that apply			
Athletic Association			National Collegiate At	hletic Association (NCAA)		
			National Association	of Intercollegiate Athletics (NAIA)	
			National Junior Colleg	ge Athletic Association (NJ	CAA)	
			United States Collegi	ate Athletic Association (US	SCAA)	
			National Christian Co	llege Athletic Association (I	NCCAA)	
			Other			

2. If this institution is a member of the NCAA or NAIA, specify the conference FOR EACH SPORT using the pull down menu.

Sport	NCAA	or NAIA member	Conference
Football	No	Yes-Specify	Select One
Basketball	No	Yes-Specify	Select One
Baseball	No	Yes-Specify	Select One
Cross country and/or track	No	Yes-Specify	Select One

🛕 Invalid data type	🔇 Fatal error 🛛 🌗 C	confirm or explain	🐠 Edit explanat	ion 🛛 🔞 Override by Admin
If one of the abo	ove icons appears	next to a data	a field or fiel	ds above, click on it to
	view a d	description of t	the error.	
	Previous	Save	Proceed	



NCES National Cente	or for Education Statistics			U.S. DEPARTMENT OF EDUCATION
128	All Integrated Posts	econdary Education Data	System 2009-10	CO CON
			and the second s	IPEDS Halp Desk 1-877-225-2588
Institution: Impe	rial Valley College (1158	361) (4)		User ID: P91158611 LOG OUT
Su	urveys	Reports	Tools	Help
	Completio	ns: Race/Ethnicity Reporti	ng Methods Questio	n 💽 Instructions
Which method of	reporting race and ethnic	ity will you use for this compo	nent?	
NEW race/et	thnicity categories (9 catego	ories):		
	W categories:			
	lispanic/Latino individuals o ace for non-Hispanic/Latino	f any race as Hispanic/Latino		
Report ra Nonresid	•	individuals only		
Hispanic/				
	Indian or Alaska Native			
Asian				
Black or	African American			
Native Ha	awaiian or Other Pacific Isla	nder		
White				
Two or m	nore races			
Race and	d ethnicity unknown			
OLD race/etl	hnicity categories (7 catego	ries):		
Nonresid	ent alien			
<u>Black, no</u>	on-Hispanic			
American	n Indian/Alaska Native			
<u>Asian/Pa</u>	cific Islander			
<u>Hispanic</u>				
	on-Hispanic			
Race and	d ethnicity unknown			
		categories (all 14 categories will s	show on each screen):	

NEW categories:

Notes for NEW categories:

- Report Hispanic/Latino individuals of any race as Hispanic/Latino
- Report race for non-Hispanic/Latino individuals only

Hispanic/Latino

American Indian or Alaska Native

Asian

Black or African American

Native Hawaiian or Other Pacific Islander

White

Two or more races

OLD categories:

Black, non-Hispanic

American Indian/Alaska Native

Asian/Pacific Islander

Hispanic

White, non-Hispanic

Categories used in BOTH New and Old:

Nonresident alien

Race and ethnicity unknown

Save Save & Proceed

Return To Completions Main Screen

NCES Nation	al Center for Education Statistic	es I Postsecondary Educatio	n Data System 2009	-10	U.S. DEPARTMENT	J.
	magrice Vallay Callage	(1150(1) (4)			D: P91158611	
	mperial Valley College Surveys	(115861) (4) Reports		Tools		elp
	Surveys	Completion		10015	п	eih
		completion	is Sulvey			
must • TO Al • TO El	add them in order to e DD A PROGRAM, click o DIT PROGRAMS, use the	n Search/Add program. You e icons in the Edit column.	can search by program	-		listed, you
		d level, click the notepad ico	~			
 Check or uncheck levels, and click the green checkmark icon to save. To delete a CIP code and all levels, click the red X icon. 						
 After enter bar, a If you zero 	you have entered data red for that award level and then click Perform I u have programs that h somewhere on that CIP	for an award level, a red do and CIP. When you have con Edits, view your Edit Report, ad no completers in 2008-09 data screen.	t will appear next to t mpleted your data en and continue in order , but you still offer thi	try, click on Su to Lock your o s program, ple	urveys on the data. ease enter at	top menu least one
<u>Searc</u>	h/Add Program	View Award levels	Instructions	View	<u>w Summary</u>	<u>Report</u>
	*	×				
	🖹 Edit item		pdate item 🛛 🛰 Ca	ncel editing i		D
CIP		Programs		Award 1 st	d levels 2 nd	Program
Code		Description		major	major	Edit
01.0000	Agriculture, Genera	al		<u>∎3</u>		₽ ×
01.0102	Agribusiness/Agricu	ultural Business Operation	าร	∎ <u>1</u> , ∎ <u>3</u>		₽ * ×
01.0304	Crop Production			• <u>1</u>		* ×
09.0401	Journalism			<u>∎3</u>		≧* ×
10.0304	Animation, Interact Effects	tive Tech, Video Graphics	and Special	• <u>1</u>		* ×
11.0101	Computer and Info	rmation Sciences, Genera	l	• <u>1</u>		≧ * ×
11.0103	Information Techno	ology		∎ <u>1</u> , ∎ <u>3</u>		* ×
13.1001	Special Education a	and Teaching, General		∎ <u>1</u> , ∎ <u>3</u>		* ×
14.0101	Engineering, Gener	ral		<u>∎3</u>		* ×
15.0501	Heating/AC/Refrige	eration Technology/Techni	ician	• <u>1</u>		* ×
15.0506	Water Quality & Water Quality & Water Quality & Water Quality & Water Water Water Water Water Water Water Water	astewater Treatment Mgm	nt & Recycling	■ <u>1</u> , ■ <u>3</u>		* ×
16.0901	French Language a	nd Literature		<u>∎3</u>		* ×
16.0905	Spanish Language	and Literature		<u>∎3</u>		* ×
19.0708	Child Care and Sup	port Services Managemer	nt	<u>_2</u>		* ×
19.0709	Child Care Provider	-/Assistant		∎ <u>1</u> , ∎ <u>2</u> , ∎ <u>3</u>		* ×
22.0301	Legal Administrativ	e Assistant/Secretary				* ×
22.0301	-	5		<u>1</u>		* ×
22.0301	Court Reporting/Co	ourt Reporter				
22.0303	Court Reporting/Co English Language a	•				₽ ×
		and Literature, General		• <u>·</u> • <u>3</u>		Image: Second seco

24.0103	Humanities/Humanistic Studies	<u>•3</u>	≧ ≁ ×
25.0301	Library Assistant/Technician	■ <u>1</u> , ■ <u>3</u>	₽ ×
26.0101	Biology/Biological Sciences, General	<u>3</u>	₽ ×
27.0101	Mathematics, General	<u>3</u>	₽ ×
30.0101	Biological and Physical Sciences	<u>_3</u>	* ×
30.9999	Multi-/Interdisciplinary Studies, Other	<u>_3</u>	* ×
31.0501	Health and Physical Education, General	<u>_3</u>	* ×
40.0101	Physical Sciences	<u>_3</u>	* ×
42.0101	Psychology, General	<u>3</u>	* ×
42.9999	Psychology, Other	<u>3</u>	* ×
43.0102	Corrections	■ <u>1</u> , <u>3</u>	₽ ×
43.0107	Criminal Justice/Police Science	■ <u>1</u> , <u>■3</u>	₽ ×
43.0203	Fire Science/Fire-fighting	■ <u>1</u> , <u>■3</u>	* ×
44.0000	Human Services, General	■ <u>1</u> , ∎ <u>3</u>	* ×
45.0101	Social Sciences, General	<u>_3</u>	₽ ×
45.0201	Anthropology	<u>3</u>	* ×
45.0301	Archeology	<u>•1</u>	* ×
46.0101	Mason/Masonry	• <u>1</u>	₽ ×
46.0201	Carpentry/Carpenter	• <u>1</u>	₽ ×
46.0301	Electrical and Power Transmission Installation/Installer, General	• <u>1</u>	₽ ×
46.0302	Electrician	<u>∎1</u>	₽ ×
46.9999	Construction Trades, Other	• <u>1</u>	₽ ×
47.0101	Electrical/Electronics Equipment Installation and Repair, General	• <u>1</u>	₽ ×
47.0105	Industrial Electronics Technology/Technician	■ <u>2</u> , ∎ <u>3</u>	* ×
47.0603	Autobody/Collision and Repair Technology/Technician	∎ <u>1</u> , ∎ <u>2</u> , ∎ <u>3</u>	₽ ×
47.0604	Automobile/Automotive Mechanics Technology/Technician	∎ <u>1</u> , ∎ <u>2</u> , ∎ <u>3</u>	₽ ×
48.0508	Welding Technology/Welder	■ <u>1</u> , ■ <u>3</u>	₽ ×
50.0701	Art/Art Studies, General	<u>3</u>	₽ ×
50.0901	Music, General	<u>3</u>	₽ ×
51.0000	Health Services/Allied Health/Health Sciences, General	• <u>1</u>	₽ ×
51.0801	Medical/Clinical Assistant	■ <u>1</u> , ■ <u>3</u>	₽ ×
51.0805	Pharmacy Technician/Assistant	■ <u>1</u>	₽ ×
51.0904	Emergency Medical Technology/Technician (EMT Paramedic)	■ <u>1</u> , ■ <u>2</u> , ■ <u>3</u>	* ×
51.1501	Substance Abuse/Addiction Counseling	■ <u>1</u> , ■ <u>2</u> , ■ <u>3</u>	* ×
51.1601	Nursing/Registered Nurse (RN, ASN, BSN, MSN)	<u>_3</u>	₽ ×
51.1613	Licensed Practical/Vocational Nurse Training	■ <u>1</u> , ■ <u>2</u> , ■ <u>3</u>	₽ ×
51.1614	Nurse/Nursing Assistant/Aide and Patient Care Assistant	• <u>1</u>	₽ ×
51.2602	Home Health Aide/Home Attendant	• <u>1</u>	₽ ×
52.0201	Business Administration and Management, General	■ <u>1</u> , ■ <u>3</u>	P 🗙

52.0204	Office Management and Supervision	∎ <u>1</u> , ∎ <u>3</u>	*
52.0401	Administrative Assistant and Secretarial Science, General	∎ <u>1</u> , ∎ <u>3</u>	*
52.0803	Banking and Financial Support Services	∎ <u>1</u> , ∎ <u>3</u>	*
52.1801	Sales, Distribution, and Marketing Operations, General	∎ <u>1</u> , ∎ <u>3</u>	X
52.9999	Business, Management, Marketing & Related Support Services, Other	• <u>1</u>	X
54.0101	History, General	<u>3</u>	* ×

Proceed Go to Completions Main Screen

N	CES Nationa	al Center for Edu	cation Statistic	C5					U	S. DEPARTMEN	T OF EDUCATIO	4
	1	A	ntegrated	Postseco	ndary Edu	ication Da	ta System	2009-10	UNEDS	S Help Desk 1	-87/7-225-258	8
nstitution: Imp	perial Vall	ey College ((115861) (4	1)				User ID: I	P91158611	LOG OUT		
		Surveys			Rep	oorts		Тос	ols	F	lelp	
				Awards	/ Degree	s Conferre	d Gran	d Totals				
				G	RAND TO	TAL BY FII	RST MAJO	R				
99.0000 Summary Grand Totals	Award Level	Nonresi- dent alien	Hispanic Latino	American I ndian or Alaska Native	Asian	Black or African American	Native Hawaiian or Other Pacific I slander	White	Two or more Races	Race/ ethnicity unknown	Total	PY Total
Awards of less than 1 academic year	1											
Men		0	0	0	0	0	0	0	0	0	0	50
Women		0	0	0	0	0	0	0	0	6	6	80
Total		0	0	0	0	0	0	0	0	6	6	130
Awards of at least 1 but less than 2 academic years	2											
Men		0	0	0	0	0	0	0	0	0	0	0
Women		0	0	0	0	0	0	0	0	0	0	0
Total		0	0	0	0	0	0	0	0	0	0	0
Associate's degree	3											
Men		0	0	0	0	0	0	0	0	0	0	150
Women		0	0	0	0	0	0	0	0	5	5	318
Total		0	0	0	0	0	0	0	0	5	5	468
Grand Total Men		0	0	0	0	0	0	0	0	0	0	200
Grand Total Women		0	0	0	0	0	0	0	0	11	11	398
Grand Total		0	0	0	0	0	0	0	0	11	11	598

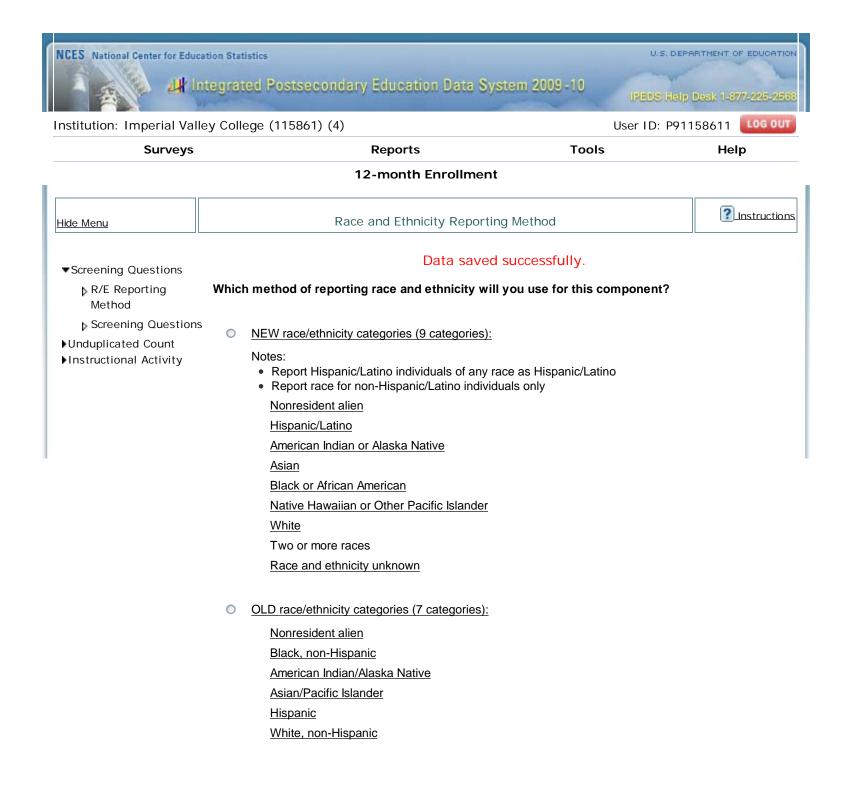
Return

institution. Imperi	al Valley College (115861) (4)		User ID: P911586	LOG OUT
Su	rveys Reports	т	ools	Help
represe informa xx.999 For the as the Comple	Programs Classified i er to get a better idea of the programs that ins ented in the CIP2000 version of the Classificat ation that you can provide about programs yo 9) listed below. "Other" CIPs reported by your institution, ple award level and number of completers. Click etion of this screen is strictly voluntary, but	Survey Forms (blank) Survey Forms (data) View Access profile	fering that may not to ams, NCES would ap in the "Other" CIP co ne/s used at your ins creen. on will greatly help in	preciate any odes (xx.yy99 titution, as we
. 2	to update the CIP with new and emerging pro			
				d levels
	IPs, titles, award levels reported in (CY		
ist of 'other' C 'Other' CIP Code	IPs, titles, award levels reported in (Programs	CY	Awar 1 st	d levels
ist of 'other' C	CIPs, titles, award levels reported in (Programs Description Multi-/Interdisciplinary Studies, Other Psychology, Other	CY	Awar 1 st major	d levels
ist of 'other' C 'Other' CIP Code 30.9999	CIPs, titles, award levels reported in Control Programs Description Multi-/Interdisciplinary Studies, Other	ς CΥ 1	Awar 1 st major 3 3 1	d levels

Program Name	Award Level	'Other' CIP reported under	Number of completers
			0
			0
			0
			0
			0
			0
			0
			0
			0
			0
			0
			0
			0
			0
			0
			0
			0
			0
			0
			0
			0
			0
			0
			0
			0

Save

Go to Completions Main Screen



Race and ethnicity unknown

MIXTURE of new and old race/ethnicity categories (all 14 categories will show on each screen):

NEW categories:

Notes for NEW categories:

- Report Hispanic/Latino individuals of any race as Hispanic/Latino
- Report race for non-Hispanic/Latino individuals only

Hispanic/Latino

American Indian or Alaska Native

Asian

Black or African American

Native Hawaiian or Other Pacific Islander

White

Two or more races

OLD categories:

Black, non-Hispanic

American Indian/Alaska Native

Asian/Pacific Islander

Hispanic

White, non-Hispanic

Categories used in BOTH New and Old:

Nonresident alien

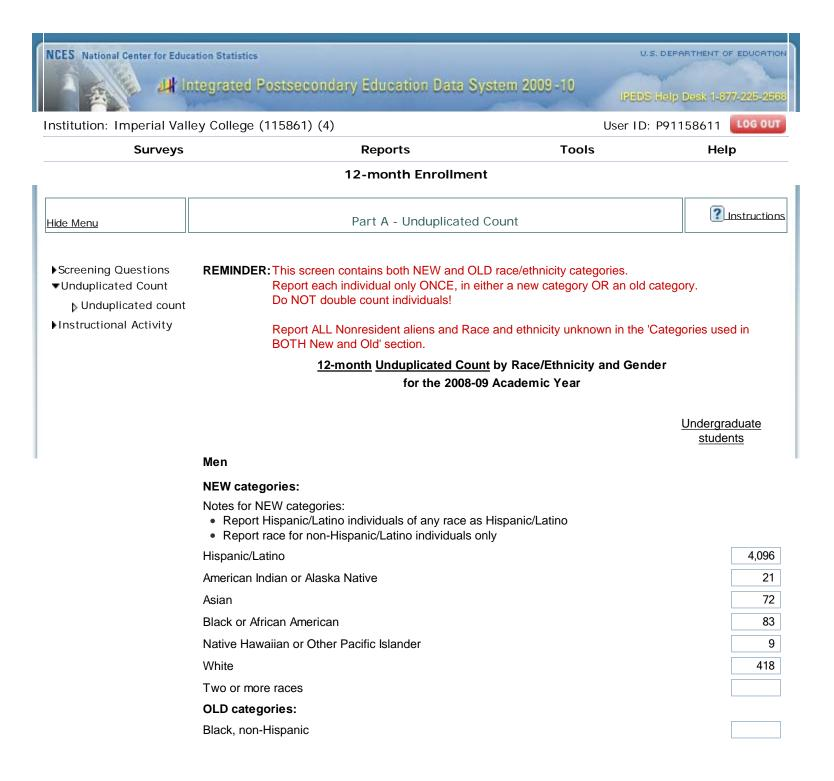
Race and ethnicity unknown

Invalid data type Setal error (Confirm or explain (Confirm or explain)) Edit explanation (Confirm or explain) Confirm or explain (Confirm or explain) Edit explanation (Confirm or explain) If one of the above icons appears next to a data field or fields above, click on it to view a description of the error.

 Save
 Save and Next
 Next

NCES National Center for Educa	ation Statistics tegrated Postsecondary Education Data System 2009 -	10	BETMENT OF EDUCATION
Institution: Imperial Valle	ey College (115861) (4)	User ID: P911	58611 LOG OUT
Surveys	Reports	Tools	Help
	12-month Enrollment		
Hide Menu	12-Month Reporting Period and Instructional Activ	ity Units	? Instructions
▼Screening Questions	Which 12-month period you will use to report your <u>unduplicate</u>	ed count and activity	hours?
▶ R/E Reporting Method	 July 1, 2008 through June 30, 2009 		
Screening Questions	 September 1, 2008 through August 31, 2009 		
►Unduplicated Count ►Instructional Activity	Undergraduate instructional activity data may be reported in F credit hours. Which instructional activity units will you use to activity? Please note that any graduate student instructional activity ma	report undergraduate	e instructional
	 Contact hours 		
	 Credit hours 		
	 Both contact and credit hours (some undergraduate prograssome measured in credit hours) 	ams measured in conta	ict hours and
	You may use the space below to provide context for the data	you've reported abov	/e.
	 Invalid data type Setal error Confirm or explain E If one of the above icons appears next to a data fie view a description of the e Previous Save Save and Next 	ld or fields above, error.	verride by Admin click on it to

Survey Screen

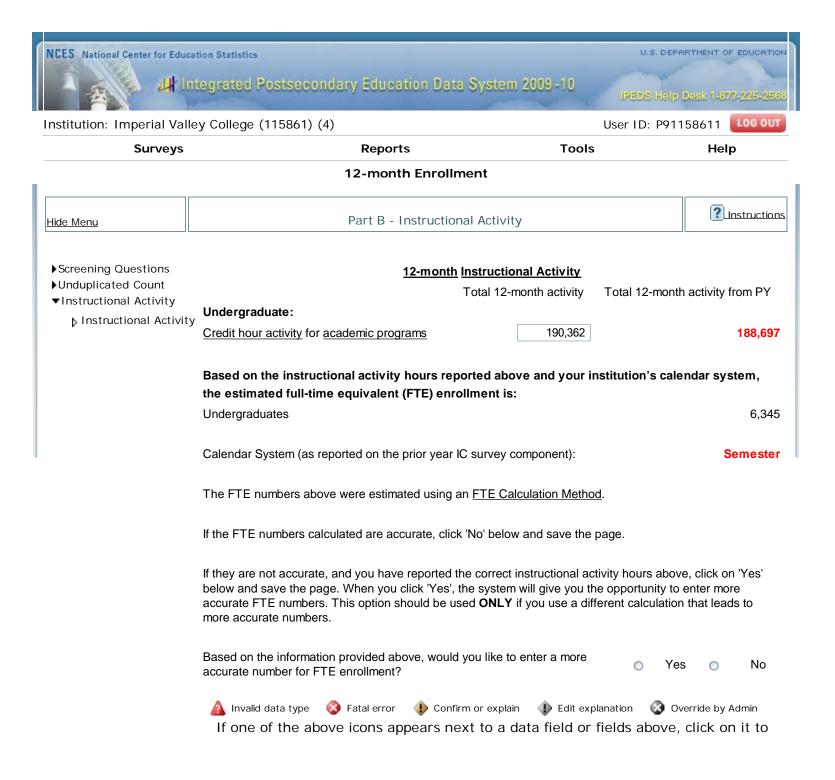


American Indian/Alaska Native	
Asian/Pacific Islander	
Hispanic	
White, non-Hispanic	
Categories used in BOTH New and Old:	
Nonresident alien	4
Race and ethnicity unknown	209
Total men	4,912
Women	
NEW categories:	
 Notes for NEW categories: Report Hispanic/Latino individuals of any race as Hispanic/Latino Report race for non-Hispanic/Latino individuals only 	
Hispanic/Latino	6,096
American Indian or Alaska Native	16
Asian	154
Black or African American	85
Native Hawaiian or Other Pacific Islander	12
White	438
Two or more races	
OLD categories:	
Black, non-Hispanic	
American Indian/Alaska Native	
Asian/Pacific Islander	
Hispanic	
White, non-Hispanic	
Categories used in BOTH New and Old:	
Nonresident alien	9
Race and ethnicity unknown	279
Total women	7,089
Grand total (2008-09)	12,001
Prior year data:	

Unduplicated headcou	unt (2007-08)				11,277
Total enrollment Fall 2 NOTE: Grand total (2 enrollment Fall 2008.	008-09) calculat	ed above is expected to	o be greater than Tota	nl	8,456
🛕 Invalid data type	🔇 Fatal error	🐠 Confirm or explain	Edit explanation	🐼 Overric	le by Admin

If one of the above icons appears next to a data field or fields above, click on it to view a description of the error

view a description of the error			' .
Previous	Save	Save and Next	Next



view a description of the error.

Previous	Save	Proceed