## Integrated Postsecondary Education

## Integrated Postsecondary Education Data System 2006 - 07 Institution: Imperial Valley College (115861) (4)

Surveys	Reports	Tools	Help	LogOu	ıt	
		Human Resources				
Hide Menu	Human R	esources Screening Qu	estions		Instructions	?
▼ Screening Q     ▶ Screening     ▶ EAP     ▶ Salaries     ▶ FT IRPS - te     ▶ FT IRPS     ▶ FT by positio     ▶ PT by positio     ▶ Staff Summa     ▶ New Hires     ▶ Survey     ► Evaluation	If you answer Yes to staff in the Employer  Do ALL of the instance following categories on to your institution and ary  No Yes  No Yes  No Yes  Did your institution on the payroll of the payroll of the who have returned less-than-9-month responsibility is in If you answer Yes to	tructional staff at yes?  any of the questions be dyou will NOT be required. Do ALL of the instruction members of a religious. Do ALL of the instruction medicine?  In hire any full-time the institution between time or after a breat institution as of Not of the instruction contracts/teaching struction, research, at this question, you will be sin the Fall Staff section.	con (EAP) and Fall con (EAP) and Fall con (EAP) and Fall con our institution for cour institution for cour institution for cour institution for color, the Salaries red to report data for tional staff military conder)? conder)? conder staff teach propermanent staff conder staff teach propermanent s	I Staff section is all into a section is for the Salinton personne te their section is re-clinical aff who wood of the section who wood of the section is all the sections and the section is all the sections are received.)	ctions.  No Inny of the Inny o	n 3
	CAVEATS  A Invalid data ty		Confirm or expla		© No	

1 of 1 1/24/2007 2:43 PM

### NCES National Center for Education Statistics

Institution: Imperial Valley College (115861) (4)

### Integrated Postsecondary Education Data System 2006 - 07

Surveys Reports Help LogOut **Human Resources** Instructions 🙎 **Hide Menu** Part A - Employees by Assigned Position - Full-time staff Screening Qs Number of **full-time** staff by faculty status and primary ▼ EAP function/occupational activity **▶** Full Time As of November 1, 2006 ▶ Part Time **Faculty status** ▶ Totals Primary function/ Not on Salaries Without occupational activity tenure track/ FT IRPS - tenure faculty (mutually exclusive categories) On tenure no tenure status Subtotal FT IRPS **Tenured** track system FT by position Primarily instruction 88 40 36 164 PT by position Instruction/research/public service 0 Staff Summary Primarily research 0 New Hires Primarily public service 0 Survey Evaluation Executive/administrative/managerial 14 Other professionals (support/service) 11 Technical and paraprofessionals 28 28 Clerical and secretarial 78 78 Skilled crafts 4 Service/Maintenance 24 24 Total full time 323 88 40 36 159 Total from prior year 87 60 39 170 356 Invalid data type Fatal error Confirm or explain Edit explanation Save and Next Previous Save Next Reset

1 of 1 1/24/2007 2:43 PM

### NCES National Center for Education Statistics

Institution: Imperial Valley College (115861) (4)

## Integrated Postsecondary Education Data System 2006 - 07

Surveys Reports Help LogOut **Human Resources** Instructions 🙎 **Hide Menu** Part B - Employees by Assigned Position - Part-time staff Screening Qs Number of part-time staff by faculty status and primary function/occupational activity ▼ EAP ▶ Full Time As of November 1, 2006 **▶** Part Time **Faculty status** ▶ Totals Primary function/ Not on Salaries Without occupational activity tenure track/ faculty FT IRPS - tenure (mutually exclusive categories) no tenure On tenure status Subtotal FT IRPS system Tenured track FT by position Primarily instruction 186 PT by position Instruction/research/public service 0 Staff Summary Primarily research 0 New Hires Primarily public service 0 Survey Evaluation Executive/administrative/managerial 0 Other professionals (support/service) 0 Technical and paraprofessionals 2 Clerical and secretarial 7 Skilled crafts n Service/Maintenance 2 Total part time 0 186 11 197 Total from prior year 172 **12** 184 🙆 Invalid data type Fatal error Confirm or explain Edit explanation Previous Save Save and Next Next Reset

1 of 1 1/24/2007 2:44 PM

# NCES

### NCES National Center for Education Statistics

## Integrated Postsecondary Education Data System 2006 - 07

Institution: Imperial Valley College (115861) (4)

User ID: P61158611

Surveys	Reports	Tools	Help L	ogOut					
		Human Resource	s						
Hide Menu	F	art C - Employees by A	ssigned Position - Total n	number of staff					
► Screening Qs  ▼ EAP  ► Full Time	Total number of staff by employment status and primary function/occupational activity								
▶ Part Time	Primary function/occ		mber 1, 2006 Full-time	Part-time	Total				
▶ Totals ▶ Salaries	Primarily instruction	•	164	186	350				
FT IRPS - tenure	Instruction/research	/public service	0	0	0				
FT IRPS	Primarily research		0	0	C				
FT by position	Primarily public serv	<u>rice</u>	0	0	0				
▶ PT by position	Executive/administra	ative/managerial	14	0	14				
Staff Summary	Other professionals	(support/service)	11	0	11				
New Hires	Technical and parap	rofessionals	28	2	30				
Survey Evaluation	Clerical and secreta	rial	78	7	85				
Evaluation	Skilled crafts		4	0	4				
	Service/Maintenanc	е	24	2	26				
	Grand total	_	323	197	520				
	🛕 Invalid data ty	pe S Fatal error Previous	Confirm or explain  Next	<b>♪</b> Edit explana	ation				

1 of 1 1/24/2007 2:44 PM

## ES National Center for Education Statistics

## Integrated Postsecondary Education Data System 2006 - 07

Institution: Imperial Valley College (115861) (4) User ID: P61158611 Surveys Reports Help LogOut **Human Resources** Part D - Salaries - Full-time instructional staff by contract length/teaching period **Hide Menu** Instructions 🙎 - Headcount Number of full-time instructional staff by contract length/teaching Screening Qs period, gender, and academic rank ▶ EAP ▼ Salaries As of November 1, 2006 ▶ Headcount Gender and academic rank Less-than-9-month 9/10-month 11/12-month Total Salaries 9/10 Men mo Salaries 11/12 **Professors** 0 mo Associate professors 0 Benefits 9/10 0 Assistant professors mo Instructors 78 Benefits 11/12 Lecturers 0 FT IRPS - tenure No academic rank 0 ▶ FT IRPS Total men 2 64 12 78 FT by position Women PT by position **Professors** 0 Staff Summary Associate professors 0 New Hires Assistant professors 0 Survey Evaluation Instructors 86 Lecturers 0 0 No academic rank **Total women** 9 47 30 86 Total (men + women) 11 111 42 164 Total from EAP, full-time non-medical section (Primarily instruction and 164 Instruction/research/public service lines) Total from prior year (Salaries 125 169 section) Invalid data type Fatal error Confirm or explain Edit explanation Previous Save and Next Reset Save Next

1 of 1 1/24/2007 2:45 PM

## NCES National Center for Education Statistics

Institution: Imperial Valley College (115861) (4)

## Integrated Postsecondary Education Data System 2006 - 07

Surveys Reports Help LogOut **Human Resources** Part E - Salaries - Full-time instructional staff on 9/10-month contracts/teaching **Hide Menu** Instructions 🙎 periods - Salary outlays Salaries of full-time instructional staff on 9/10-month Screening Qs contracts/teaching periods by gender and academic rank ▶ EAP Salaries As of November 1, 2006 ▶ Headcount Gender and academic Prior year Number Salary outlays Salaries 9/10 Average salary rank Average salary Men Salaries 11/12 mo **Professors** Benefits 9/10 Associate professors mo Assistant professors Benefits 11/12 Instructors 64 4,116,011 64,313 60.687 FT IRPS - tenure Lecturers FT IRPS No academic rank FT by position Total men 64 4,116,011 PT by position Women Staff Summary **Professors New Hires** Associate professors Survey Evaluation Assistant professors Instructors 47 3,010,361 64,050 59,155 Lecturers No academic rank **Total women** 3,010,361 47 Total (men + women) 111 7,126,372 Invalid data type Fatal error Confirm or explain Edit explanation Previous Save and Next Next Reset

1 of 1 1/24/2007 2:45 PM

## NCES National Center for Education Statistics

Institution: Imperial Valley College (115861) (4)

### Integrated Postsecondary Education Data System 2006 - 07

Surveys Reports Help LogOut **Human Resources** Part E - Salaries - Full-time instructional staff on 11/12-month **Hide Menu** Instructions 🙎 contracts/teaching periods - Salary outlays Salaries of full-time instructional staff on 11/12-month Screening Qs contracts/teaching periods by gender and academic rank ▶ EAP Salaries As of November 1, 2006 ▶ Headcount Salaries 9/10 Gender and academic Prior year Number Salary outlays Average salary mo rank Average salary Salaries 11/12 Men mo **Professors** Benefits 9/10 mo Associate professors Benefits 11/12 Assistant professors 12 Instructors 909,809 75.817 73.917 FT IRPS - tenure Lecturers FT IRPS FT by position No academic rank PT by position Total men 12 909,809 Staff Summary Women New Hires **Professors** Survey Associate professors Evaluation Assistant professors Instructors 30 2,331,800 77,727 73,625 Lecturers No academic rank **Total women** 30 2,331,800 Total (men + women) 42 3,241,609 🛕 Invalid data type Fatal error Confirm or explain Edit explanation Previous Save and Next Reset

1 of 1 1/14/2007 2;39 PM

## NCES National Center for Education Statistics

Institution: Imperial Valley College (115861) (4)

## Integrated Postsecondary Education Data System 2006 - 07

Surveys Reports Help LogOut **Human Resources** Part F - Salaries - Full-time instructional staff on 9/10-month contracts/teaching **Hide Menu** Instructions 🙎 periods - Fringe benefits Screening Qs Fringe benefits of full-time instructional staff on 9/10-month EAP contracts/teaching periods Salaries As of November 1, 2006 ▶ Headcount Prior year Salaries 9/10 Number Average Average mo Fringe benefits covered Expenditures expenditures expenditures Salaries 11/12 Retirement plans (other than Social mo Security) - Vested within 5-years Benefits 9/10 Retirement plans (other than Social 111 593.752 5.349 5.254 Benefits 11/12 Security) - Vested after 5-years Medical/dental plans 111 1.098.408 9.896 10.167 FT IRPS - tenure Group life insurance 104 111 11.563 128 FT IRPS Other insurance benefits (cafeteria FT by position plan, etc.) PT by position Guaranteed disability income 111 32,387 292 Staff Summary protection New Hires Tuition plan (dependents only) Survey Unrestricted Evaluation Restricted Housing plan Unrestricted Restricted Social Security taxes Unemployment compensation 111 3,599 ₩ 32 287 Worker's compensation 138,902 1.251 1.477 Other benefits in kind with cash options **Total expenditures** 1,878,611 Invalid data type Fatal error Confirm or explain Edit explanation Previous Save Save and Next Next Reset

1 of 1 1/24/2007 2:46 PM

## ES National Center for Education Statistics

Institution: Imperial Valley College (115861) (4)

## Integrated Postsecondary Education Data System 2006 - 07

Surveys Reports Help LogOut **Human Resources** Part F - Salaries - Full-time instructional staff on 11/12-month contracts/teaching **Hide Menu** Instructions 🔋 periods - Fringe benefits Screening Qs Fringe benefits of full-time instructional staff on 11/12-month EAP contracts/teaching periods Salaries As of November 1, 2006 ▶ Headcount Prior year Salaries 9/10 Number Average Average mo Fringe benefits covered Expenditures expenditures expenditures Salaries 11/12 Retirement plans (other than Social mo Security) - Vested within 5-years Benefits 9/10 Retirement plans (other than Social 272,272 42 6.483 5.122 Security) - Vested after 5-years Benefits 11/12 mo Medical/dental plans 42 498,732 11.875 98.893 FT IRPS - tenure Group life insurance 42 5.244 125 128 FT IRPS Other insurance benefits (cafeteria FT by position plan, etc.) PT by position Guaranteed disability income 14,851 354 Staff Summary protection **New Hires** Tuition plan (dependents only) Survey Unrestricted Evaluation Restricted Housing plan Unrestricted Restricted Social Security taxes Unemployment compensation 42 1,665 **40** 279 Worker's compensation 63,695 1.517 1.440 Other benefits in kind with cash options **Total expenditures** 856,459 Invalid data type Fatal error Confirm or explain Edit explanation Previous Save Save and Next Next Reset

1 of 1 1/24/2007 2:47 PM

## NCES - NCES

#### NCES National Center for Education Statistics

### Integrated Postsecondary Education Data System 2006 - 07

Institution: Imperial Valley College (115861) (4) User ID: P61158611 Surveys Reports Help LogOut **Human Resources** Instructions 2 **Hide Menu** Part G - Fall Staff - Full-time instruction/research/public service staff - Tenured NOTE: These data are **optional** this year. Screening Qs ▶ EAP Number of full-time staff with faculty status who are Tenured and whose Salaries primary responsibility is instruction, research, and/or public service by ▼ FT IRPS - tenure academic rank, gender, and race/ethnicity With tenure As of November 1, 2006 Don track No Not on track Gender and Associate Assistant academic Total Professors professors Instructors Lecturers Without faculty race/ethnicity status Men ▶ Totals Nonresident ▶ FT IRPS 0 0 Alien FT by position Black, 0 0 PT by position non-Hispanic Staff Summary American New Hires 0 Indian/Alaska 0 Native Survey Evaluation Asian/Pacific 1 Islander Hispanic 9 White. 32 32 non-Hispanic Race/ethnicity unknown 0 0 0 0 42 0 42 Total men Women Nonresident 0 0 Alien Black, 0 non-Hispanic American Indian/Alaska 0 0 Native Asian/Pacific 1 Islander 13 Hispanic 13

White, non-Hispanic Race/ethnicity unknown				32			32
Total women	0	0	0	46	0	0	46
Total (men+women)	0	0	0	88	0	0	88
Total from EAP							88
Total (men+women) from Fall 2005							87
🛕 Invalid data ty	/pe 🔇 Fa	ntal error	Confirm	or explain	Edit e	xplanatio	n
Previous	Save	Save and	l Next	Next	Res	set	

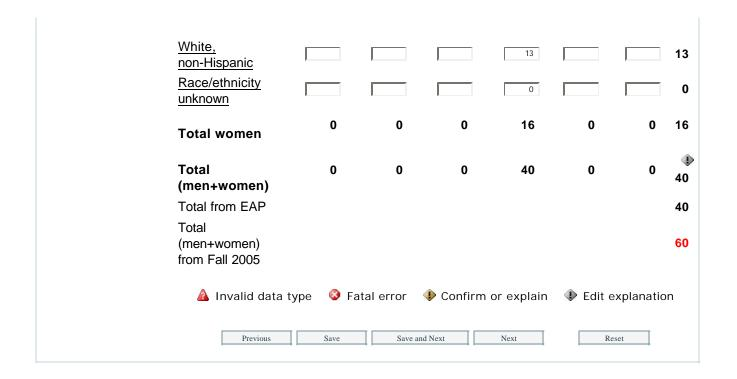
## NCES National Center for Education Statistics

## Integrated Postsecondary Education Data System 2006 - 07

Institution: Imperial Valley College (115861) (4) User ID: P61158611

urveys		Reports		Tools	Н	elp	LogOut	<u> </u>	
			Human	Resourc	es				
Hide Menu	Part G	- Fall Staff - Full-t		n/research/p ack	oublic servi	ce staff - Or	ı tenure	Instruction	ns 🙎
FT IRPS FT by position FT by position FT by Provided FT Staff Summ New Hires FT Survey Eval	enure re ck culty on on	Number of <b>ful</b> whose primary service by acceptance Gender and race/ethnicity  Men Nonresident Alien Black, non-Hispanic American Indian/Alaska Native Asian/Pacific Islander Hispanic White, non-Hispanic Race/ethnicity unknown  Total men Women Nonresident Alien Black,	NOTE: T  I-time staff y responsibilicademic rank	hese data with facu ty is instr , gender, As of Nov	a are option Ity status Fuction, re and race, rember 1,	onal this who are esearch, /ethnicity	year. <u>On tenu</u> and/or p	<b>re track</b> a	and
		non-Hispanic  American Indian/Alaska Native				0			0
		Asian/Pacific Islander Hispanic				1			0

1 of 2 1/24/2007 2:53 PM



# NCES

#### NCES National Center for Education Statistics

Institution: Imperial Valley College (115861) (4)

#### Integrated Postsecondary Education Data System 2006 - 07

Surveys Reports Help LogOut **Human Resources** Part G - Fall Staff - Full-time instruction/research/public service staff - Not on Hide Menu Instructions 2 tenure track/no tenure system NOTE: These data are **optional** this year. Screening Qs ▶ EAP Number of full-time staff with faculty status who are Not on tenure track Salaries and whose primary responsibility is instruction, research, and/or public service OR number of full-time staff whose primary responsibility is ▼ FT IRPS - tenure instruction, research, and/or public service and who work at an With tenure institution with **No tenure system** by academic rank, gender, and Don track race/ethnicity Not on track Without faculty As of November 1, 2006 status No Gender and Associate Assistant ▶ Totals academic Total race/ethnicity Professors professors Instructors Lecturers FT IRPS rank Men FT by position PT by position Nonresident 0 0 Alien Staff Summary Black, New Hires 0 0 non-Hispanic Survey Evaluation American Indian/Alaska 0 0 Native Asian/Pacific 0 Islander Hispanic 2 2 White. 10 10 non-Hispanic Race/ethnicity 0 unknown 0 0 0 0 12 0 12 Total men Women Nonresident 0 0 Alien Black, 1 non-Hispanic American Indian/Alaska 0 Native

<u>Asian/Pacific</u> Islander				0			0
<u>Hispanic</u>				17			17
<u>White,</u> non-Hispanic				6			6
Race/ethnicity unknown				0			0
Total women	0	0	0	24	0	0	24
Total (men+women	0	0	0	36	0	0	36
Total from EAF							36
Total (men+women) from Fall 2005							39
🛕 Invalid d	lata type 🛭 🔇 Fa	atal error	① Confirm	or explain	♣ Edit €	explanatio	n
Previo	ous Save	Save an	nd Next	Next	Re	eset	

# NCES A N

#### NCES National Center for Education Statistics

### Integrated Postsecondary Education Data System 2006 - 07

Institution: Imperial Valley College (115861) (4) User ID: P61158611 Surveys Reports Help LogOut **Human Resources** Part G - Fall Staff - Full-time instruction/research/public service staff - Without **Hide Menu** faculty status NOTE: These data are **optional** this year. Screening Qs ▶ EAP Number of full-time staff Without faculty status whose primary Salaries responsibility is instruction, research, and/or public service by gender ▼ FT IRPS - tenure and race/ethnicity With tenure As of November 1, 2006 Don track Total Gender and race/ethnicity Not on track Men Without faculty Nonresident Alien status ▶ Totals Black, non-Hispanic FT IRPS American Indian/Alaska FT by position Native PT by position Asian/Pacific Islander Staff Summary Hispanic New Hires White, non-Hispanic Survey Evaluation Race/ethnicity unknown 0 Total men Women Nonresident Alien Black, non-Hispanic American Indian/Alaska Native Asian/Pacific Islander Hispanic White, non-Hispanic Race/ethnicity unknown **Total women** 0 Total (men+women) Total from EAP 0 Total (men+women) from Fall 2005 Invalid data type Fatal error • Confirm or explain • Edit explanation

Previous	Save	Save and Next	Next	[ [	Reset

## NCES

### NCES National Center for Education Statistics

## Integrated Postsecondary Education Data System 2006 - 07

Institution: Imperial Valley College (115861) (4)

User ID: P61158611

Surveys	Reports	Tools	F	Help	LogOut
		Human Resour	ces		
Hide Menu	Part G - F	Fall Staff - Full-time	instruction	/research/publi	c service staff - Totals
<ul><li>Screening Qs</li><li>EAP</li></ul>		IOTE: These dat	•	-	ear. Dility is <b>instruction</b> ,
<ul><li>▶ Salaries</li><li>▼ FT IRPS - tenure</li></ul>		nd/or public so	•	,	
▶ With tenure		As of No	vember 1	1, 2006	
▶ On track		-	Total men	Total women	Total (men+women)
Not on track	Nonresident Alien		0	1	1
Without faculty	Black, non-Hispanic				3
status	American Indian/Alas	ka Native	0	0	0
▶ Totals ▶ FT IRPS	Asian/Pacific Islande	<u>r</u>	2	1	3
▶ FT by position	<u>Hispanic</u>		19	31	50
▶ PT by position	White, non-Hispanic		56	51	107
▶ Staff Summary	Race/ethnicity unknown	<u>wn</u>	0	0	0
New Hires Survey	Total (must equal P part))	art H (next	78	86	164
Evaluation	Total from Fall 2005		91	95	186
	🛕 Invalid data typ	oe 🔇 Fatal error	Confii	rm or explain	Edit explanation
		Previous	Next		

1 of 1 1/24/2007 3:04 PM

164

# NCES

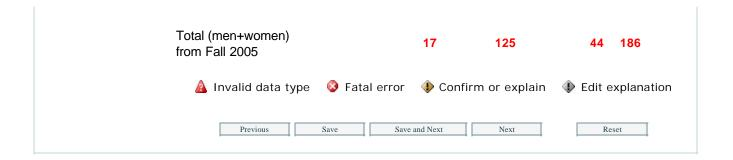
#### NCES National Center for Education Statistics

#### Integrated Postsecondary Education Data System 2006 - 07

Institution: Imperial Valley College (115861) (4) User ID: P61158611 Surveys Reports Help LogOut **Human Resources** Part H - Fall Staff - Full-time instruction/research/public service staff by contract Instructions 🙎 **Hide Menu** length/teaching period - Headcount NOTE: These data are **optional** this year. Screening Qs ▶ EAP Number of **full-time** staff whose primary responsibility is **instruction**, Salaries research, and/or public service by contract length/teaching period, FT IRPS - tenure gender, and race/ethnicity ▼ FT IRPS (Include all staff from these functions, including those with and without ▶ Headcount faculty status.) ▶ 9/10 mo As of November 1, 2006 ▶ 11/12 mo Total FT by position Gender and 9/10-month 11/12-month Total from Less-than-9-month PT by position race/ethnicity Part G Staff Summary Men New Hires Nonresident Alien 0 0 0 0 0 Survey Evaluation Black, non-Hispanic 0 1 0 1 American 0 0 0 0 0 Indian/Alaska Native Asian/Pacific Islander 0 2 0 2 2 19 Hispanic 0 11 8 19 White, non-Hispanic 2 50 4 56 56 Race/ethnicity 0 0 0 0 0 unknown Total men 2 64 12 78 78 Women 0 0 Nonresident Alien 1 1 Black, non-Hispanic 0 2 2 American 0 0 0 0 Indian/Alaska Native 0 Asian/Pacific Islander 1 1 7 19 Hispanic 31 31 White, non-Hispanic 38 10 51 51 Race/ethnicity 0 0 0 0 unknown **Total women** 9 47 30 86 86 11 111 42 164 164 Total (men+women)

1 of 2

Total from EAP



## Integrated Postsecondary Education Data System 2006 - 07

Institution: Imperial Valley College (115861) (4) User ID: P61158611

Surveys Reports Tools Help LogOut

**Human Resources** 

Hide Menu
Part H - Fall Staff - Full-time instruction/research/public service staff on 9/10-month contracts/teaching periods - Salary class intervals

	Total (men+women)	0	0	15	48	33	15				
	Total women	0	0	4	26	11	€				
	Race/ethnicity unknown			0	0	0	С				
	non-Hispanic			3	22	9	14				
	White,										
	<u>Islander</u> Hispanic			1	2	2	2				
	Asian/Pacific			0	0	0	С				
	American Indian/Alaska Native			0	0	0	С				
	Black, non-Hispanic			0	1	0	С				
	Nonresident alien			0	1	0	С				
	Women										
	Total men	0	0	11	22	22	ę				
	Race/ethnicity unknown			0	0	0	С				
	White, non-Hispanic			8	14	21	7				
	Hispanic			3	6	0	2				
	Asian/Pacific Islander			0	1	1	C				
Survey Evaluation	American Indian/Alaska Native			0	0	0	С				
Staff Summary  New Hires	<u>Black,</u> non-Hispanic			0	1	0	С				
PT by position	Nonresident Alien			0	0	0	С				
FT by position	Men										
▶ <b>9/10 mo</b> ▶ 11/12 mo	Gender and race/ethnicity	Below \$30,000 30,	000-39,999 40,0	000-49,999 50,	000-64,999 65,0	000-79,999 80,0	000-99,99				
▶ Headcount			A	s of Novemb	per 1, 2006						
FT IRPS - tenure  ▼ FT IRPS	(Include	all staff fro	om these fund	tions, includ	ing those witl	n and withou	t faculty				
▶ Salaries	responsibility and race/eth		ion, research	n, and∕or pu	ıblic service	by salary cla	ss interv				
Qs ▶ EAP	Number of <b>full-time</b> staff on <b>9/10-month contracts/teaching periods</b> whose pring responsibility is <b>instruction</b> , <b>research</b> , <b>and/or public service</b> by salary class interview.										
Screening			NOTE: Th	ese data are	optional this	s year.					





## Integrated Postsecondary Education Data System 2006 - 07

Institution: Imperial Valley College (115861) (4) User ID: P61158611

Surveys Reports Tools Help LogOut

**Human Resources** 

Hide Menu
Part H - Fall Staff - Full-time instruction/research/public service staff on 11/12-month contracts/teaching periods - Salary class intervals

Screening			NOTE: The	ese data are	optional this	s year.	
OS  ► EAP  ► Salaries  FT IRPS -		is <b>instruct</b>	ff on 11/12-r ion, research				
tenure  FT IRPS	(Include	all staff fro	om these func	tions, includ	ing those wit	h and withou	t faculty
▶ Headcount			As	s of Novemb	per 1, 2006		
▶ 9/10 mo ▶ <b>11/12 mo</b>	Gender and race/ethnicity	Below \$30,000 30,	000-39,999 40,0	000-49,999 50,	000-64,999 65,0	)00-79,999 80,0	000-99,99
FT by position	Men						
PT by position	Nonresident Alien			0	0	0	С
Staff Summary New Hires	Black, non-Hispanic			0	0	0	С
Survey Evaluation	American Indian/Alaska Native			0	0	0	С
	Asian/Pacific Islander			0	0	0	C
	<u>Hispanic</u>			1	0	4	3
	White, non-Hispanic			0	1	1	2
	Race/ethnicity unknown			0	0	0	С
	Total men	0	0	1	1	5	Ę
	Women						
	Nonresident Alien			0	0	0	C
	Black, non-Hispanic			0	0	0	С
	American Indian/Alaska Native			0	0	0	С
	Asian/Pacific Islander			0	0	0	1
	<u>Hispanic</u>			0	4	5	10
	White, non-Hispanic			0	3	5	2
	Race/ethnicity unknown			0	0	0	С
	Total women	0	0	0	7	10	13
	Total (men+women)	0	0	1	8	15	18



## **NCES** National Center for Education Statistics

## Integrated Postsecondary Education Data System 2006 - 07

	institution: imperial	valley College (11586	)1) (4)	User ID	): P61158611
Surveys	Reports	Tools	Help	LogOut	

**Human Resources** 

Hide Menu Part I - Fall Staff - Full-time executive/administrative/managerial staff - Salary class intervals

1 of 3 1/24/2007 4:06 PM

Screening			NOTE: Th	ese data are	optional this	s year.	
Qs	Number of <b>fu</b> l	II-time exe	cutive/adm	inistrative/i	managerial s	staff by salar	v class
► EAP ► Salaries	gender, and i						<b>J</b>
FT IRPS - tenure			A	s of Novemb	er 1, 2006		
▶ FT IRPS	Gender and	Below 00					
FT by position	race/ethnicity	\$30,000 30,	000-39,999 40,0	000-49,999 50,0	000-64,999 65,0	)00-79,999 80,0	000-99,98
▶ Exec/adm	Men						
Dother prof Dother prof Dother prof	Nonresident Alien	0					
▶ Cler/sec	Black, non-Hispanic	0					
Skilled crafts  Serv/maint  Totals	American Indian/Alaska Native	0					
PT by position	Asian/Pacific Islander	2					
Staff	<u>Hispanic</u>	4					
Summary  New Hires	White, non-Hispanic	3					
Survey Evaluation	Race/ethnicity unknown	0					
	Total men	9	0	0	0	0	1
	Total men Women	9	0	0	0	0	1
		9	0	0	0	0	
	Women  Nonresident		0	0	0	0	
	Women Nonresident Alien Black,	0	0	0	0	0	
	Women  Nonresident Alien Black, non-Hispanic American Indian/Alaska	0		0	0		
	Women  Nonresident Alien Black, non-Hispanic American Indian/Alaska Native Asian/Pacific	0		0			
	Nonresident Alien Black, non-Hispanic American Indian/Alaska Native Asian/Pacific Islander	0 0					
	Women  Nonresident Alien Black, non-Hispanic American Indian/Alaska Native Asian/Pacific Islander Hispanic White,	0 0 0					
	Nonresident Alien Black, non-Hispanic American Indian/Alaska Native Asian/Pacific Islander Hispanic White, non-Hispanic Race/ethnicity	0 0 0 0 5	0	0	0	0	
	Nomen  Nonresident Alien Black, non-Hispanic American Indian/Alaska Native Asian/Pacific Islander Hispanic White, non-Hispanic Race/ethnicity unknown	0 0 0 0 0 5 5 5 14					

2 of 3 1/24/2007 4:06 PM



3 of 3 1/24/2007 4:06 PM

## **NCES** National Center for Education Statistics

### Integrated Postsecondary Education Data System 2006 - 07

Institution: Imperial Valley College (115861) (4)

Surveys Reports Tools Help LogOut

Human Resources

Hide Menu Part I - Fall Staff - Full-time other professional (support/service) staff - Salary class intervals

1 of 3 1/24/2007 4:07 PM

Screening			NOTE: The	ese data are	optional this	s year.	
Qs • EAP	Number of <b>fu</b> l	ll-time oth	er profession	nal (support	<b>/service)</b> st	aff by salary	class in
▶ Salaries	gender, and i				<u>-</u> _	3	
FT IRPS - tenure			As	s of Novemb	er 1, 2006		
► FT IRPS — FT by	Gender and race/ethnicity	Below \$30,000 30	,000-39,999 40,0	000-49,999 50,0	000-64,999 65,0	000-79,999 80,0	99,99
position  Description	Men						
<ul><li>Other prof</li><li>Tech/para</li></ul>	Nonresident alien				0	1	
Cler/sec	Black, non-Hispanic				0	0	
crafts Serv/maint Totals	American Indian/Alaska Native				0	0	
PT by position	Asian/Pacific Islander				0	0	
Staff	<u>Hispanic</u>				0	1	
Summary  New Hires	White, non-Hispanic				1	0	
Survey Evaluation	Race/ethnicity unknown				0	0	
	Total men	0	0	0	1	2	•
	Women						
	Nonresident alien				0	0	
	Black, non-Hispanic				0	0	
	American Indian/Alaska Native				0	0	
	Asian/Pacific Islander				1	1	
	<u>Hispanic</u>				0	1	
	White, non-Hispanic				0	0	
	Race/ethnicity unknown				0	0	
	Total women	0	0	0	1	2	
	Total (men+women)	0	0	0	2	4	+
	Total from EAP						

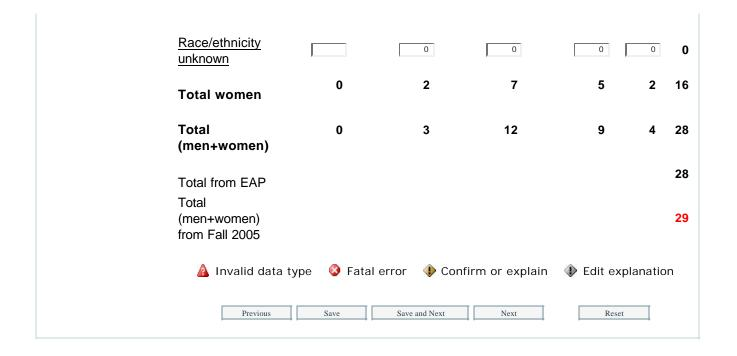


3 of 3 1/24/2007 4:07 PM

## NCES National Center for Education Statistics

## Integrated Postsecondary Education Data System 2006 - 07

Institution: Imperial Valley College (115861) (4) User ID: P61158611 Surveys Reports Help LogOut **Human Resources** Part I - Fall Staff - Full-time technical and paraprofessional staff - Salary class Instructions 2 **Hide Menu** intervals NOTE: These data are **optional** this year. Screening Qs ▶ EAP Number of full-time technical and paraprofessional staff by salary class Salaries intervals, gender, and race/ethnicity FT IRPS - tenure As of November 1, 2006 ▶ FT IRPS 50,000 ▼ FT by position Below Gender and 20,000-29,999 30,000-39,999 40,000-49,999 and \$20,000 Total ▶ Exec/adm race/ethnicity Other prof Men ▶ Tech/para Nonresident alien 0 0 0 0 0 ▶ Cler/sec Black, 0 0 0 0 Skilled crafts non-Hispanic ▶ Serv/maint American ▶ Totals 0 Indian/Alaska 0 Native PT by position Asian/Pacific Staff Summary 0 0 0 Islander New Hires 4 8 Hispanic Survey Evaluation White, 0 1 4 non-Hispanic Race/ethnicity 0 0 0 0 unknown 5 0 1 4 2 12 Total men Women Nonresident alien 0 0 0 Black, 0 0 0 0 0 non-Hispanic American Indian/Alaska 0 0 0 0 Native Asian/Pacific 0 0 0 Islander 2 4 Hispanic White, 0 3 5 non-Hispanic



## NCES

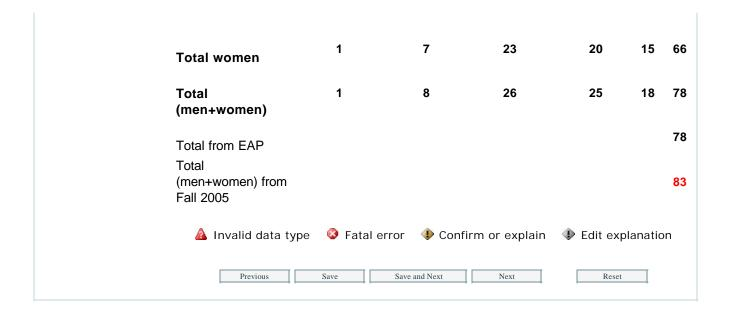
### NCES National Center for Education Statistics

## Integrated Postsecondary Education Data System 2006 - 07

Institution: Imperial Valley College (115861) (4) User ID: P61158611

Hide Menu Part I - Fall Staff - Full-time  ➤ Screening Qs  ➤ EAP  ➤ Salaries  Number of full-t gender, and race	e clerical an NOTE: T ime cleric e/ethnicity	hese data are	optional this	s year.	Instruction	ns 🔃
► Screening Qs ► EAP Number of <b>full-t</b>	NOTE: T ime <u>cleric</u> e/ethnicity	hese data are	optional this	s year.	Instruction	ns 🙎
Number of full-t	i <b>me <u>cleric</u> e/ethnicit</b> y	cal and secre	-	_		
FT IRPS - tenure  FT IRPS  FT IRPS  FT by position  □ Exec/adm  □ Other prof  □ Tech/para  □ Cler/sec  □ Skilled crafts  □ Serv/maint  □ Totals  □ PT by position  □ Staff Summary  □ New Hires  □ Survey Evaluation  Foral men  Women  Nonresident alien  Hispanic  White,  non-Hispanic  Race/ethnicity  unknown  Total men  Women  Nonresident alien  Black,  non-Hispanic  American  Indian/Alaska  Native  Asian/Pacific  Islander  Hispanic  American  Indian/Alaska  Native  Asian/Pacific  Islander  Hispanic  White,  non-Hispanic  American  Indian/Alaska  Native  Asian/Pacific  Islander  Hispanic  White,  non-Hispanic  Race/ethnicity  unknown	Below \$20,000	As of November 20,000-29,999 3	ber 1, 2006 30,000-39,999 4	0,000-49,99	50 000	O O O O O O O O O O O O O O O O O O O

1 of 2 1/24/2007 4:07 PM



2 of 2 1/24/2007 4:07 PM

# NCES M NC

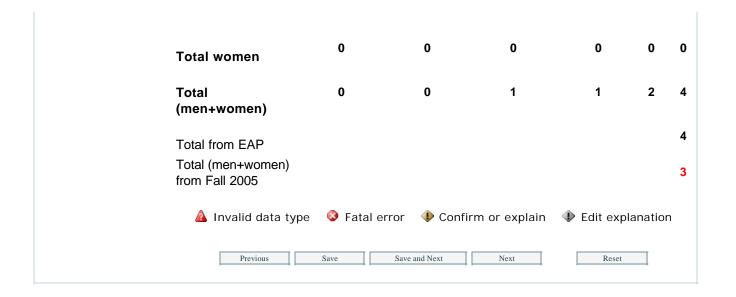
#### NCES National Center for Education Statistics

### Integrated Postsecondary Education Data System 2006 - 07

Institution: Imperial Valley College (115861) (4) User ID: P61158611 Surveys Reports Help LogOut **Human Resources** Instructions 2 **Hide Menu** Part I - Fall Staff - Full-time skilled crafts staff - Salary class intervals NOTE: These data are optional this year. Screening Qs ▶ EAP Number of full-time skilled crafts staff by salary class intervals, gender, Salaries and race/ethnicity ▶ FT IRPS - tenure As of November 1, 2006 FT IRPS ▼ FT by position Below Gender and 20,000-29,999 30,000-39,999 40,000-49,999 \$20,000 and over Total ▶ Exec/adm race/ethnicity Other prof Men ▶ Tech/para 0 Nonresident alien 0 0 ▶ Cler/sec Black, 0 0 0 0 Skilled crafts non-Hispanic ▶ Serv/maint American ▶ Totals Indian/Alaska 0 0 0 Native PT by position Asian/Pacific Staff Summary 0 Islander New Hires <u>Hispa</u>nic 3 Survey Evaluation White. non-Hispanic Race/ethnicity 0 unknown 0 0 1 1 2 4 Total men Women 0 Nonresident alien 0 Black, 0 0 0 non-Hispanic American Indian/Alaska 0 0 0 0 Native Asian/Pacific 0 Islander Hispanic 0 White. 0 0 0 non-Hispanic Race/ethnicity 0 0 0

1 of 2

unknown



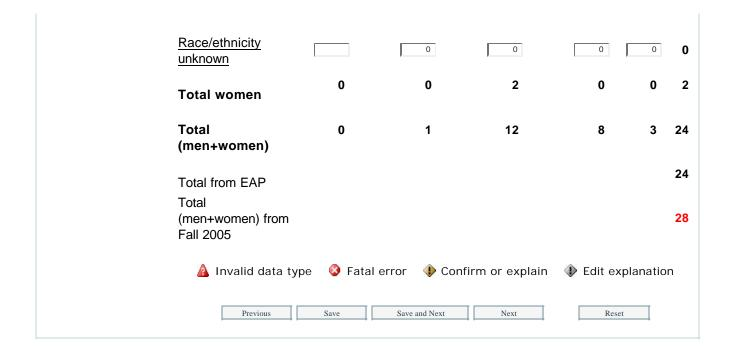
2 of 2 1/24/2007 4:07 PM

# NCES ₩ N

#### NCES National Center for Education Statistics

### Integrated Postsecondary Education Data System 2006 - 07

Institution: Imperial Valley College (115861) (4) User ID: P61158611 Surveys Reports Help LogOut **Human Resources** Instructions 2 **Hide Menu** Part I - Fall Staff - Full-time service/maintenance staff - Salary class intervals NOTE: These data are optional this year. Screening Qs ▶ EAP Number of **full-time service/maintenance** staff by salary class intervals, Salaries gender, and race/ethnicity ▶ FT IRPS - tenure As of November 1, 2006 FT IRPS ▼ FT by position Below ▶ Exec/adm Gender and 20,000-29,999 30,000-39,999 40,000-49,999 \$20,000 race/ethnicity Other prof Men ▶ Tech/para 0 0 0 0 0 ▶ Cler/sec Nonresident alien Skilled crafts Black, 0 0 0 non-Hispanic ▶ Serv/maint ▶ Totals American Indian/Alaska 0 PT by position Native Staff Summary Asian/Pacific 0 New Hires Islander Survey Evaluation 10 Hispanic 18 White, 0 4 non-Hispanic Race/ethnicity 0 0 0 0 0 unknown 0 1 10 3 22 8 Total men Women Nonresident alien 0 0 0 0 0 Black, 0 0 0 0 0 non-Hispanic American Indian/Alaska 0 0 0 0 0 **Native** Asian/Pacific 0 0 Islander 0 2 0 2 Hispanic White. non-Hispanic



### Integrated Postsecondary Education Data System 2006 - 07

Institution: Imperial Valley College (115861) (4) User ID: P61158611

Surveys Reports Help LogOut **Human Resources** Part I - Fall Staff - Full-time staff (excluding instruction/research/public service : **Hide Menu Totals** NOTE: These data are **optional** this year. Screening Total number of **full-time** staff by primary function/occupational activity, gender, EAP race/ethnicity Salaries FT IRPS -As of November 1, 2006 tenure Executive/ Other Clerical Gender and FT IRPS Technical and Skilled Service/ administrative/ professionals and race/ethnicity (support/service) paraprofessionals secretarial crafts Maintenanc FT by managerial position Men ▶ Exec/adm Nonresident 0 1 0 0 0 C Other prof alien ▶ Tech/para Black, 0 1 0 0 ( 0 ▶ Cler/sec non-Hispanic Skilled American crafts 0 0 0 C Indian/Alaska 0 0 Native ▶ Serv/maint Asian/Pacific **▶** Totals 2 0 0 0 0 ( Islander PT by position 8 Hispanic 4 3 9 3 18 Staff White, 2 Summary 3 4 3 1 4 non-Hispanic **New Hires** Race/ethnicity 0 0 0 0 0 C Survey unknown Evaluation Total men 9 7 12 12 4 22 Women Nonresident 0 0 0 0 0 C alien Black, 0 0 0 0 C non-Hispanic American Indian/Alaska 0 0 0 0 0 ( Native Asian/Pacific 0 2 0 1 0 C Islander Hispanic 0 1 11 50 0 2 White. 5 1 5 11 0 C non-Hispanic

1 of 2 1/24/2007 4:08 PM

Race/ethnicity unknown	0	0	0	0	0	C
Total women	5	4	16	66	0	2
Total (men+women)	14	11	28	78	4	24
Total from EAP	14	11	28	78	4	24
Total (men+women) from Fall 2005	12	15	29	83	3	28
🛕 Invali	d data type			Edit explanation		ation
		Previous	Next			

# NCES

#### NCES National Center for Education Statistics

### Integrated Postsecondary Education Data System 2006 - 07

Institution: Imperial Valley College (115861) (4) User ID: P61158611 Surveys Reports Help LogOut **Human Resources** Instructions 2 **Hide Menu** Part J - Fall Staff - Part-time professional staff NOTE: These data are optional this year. Screening Qs ▶ EAP Number of **part-time** staff by primary function/occupational activity, Salaries gender, and race/ethnicity ▶ FT IRPS - tenure As of November 1, 2006 FT IRPS Staff whose primary FT by position responsibility is PT by position instruction. Executive/ Professionals administrative/ Other professionals research, Non-professionals Gender and race/ethnicity managerial (support/service) and/or public service Staff Summary Men New Hires Nonresident Alien Survey Evaluation Black, non-Hispanic American Indian/Alaska Native Asian/Pacific Islander 2 Hispanic 58 39 White, non-Hispanic 0 Race/ethnicity unknown Total men 104 Women Nonresident Alien Black, non-Hispanic American Indian/ Alaska Native Asian/Pacific Islander 45 Hispanic White, non-Hispanic 31 Race/ethnicity unknown 1 Total women 82 0 Total (men+women) 186 0 0 Total from EAP 186 n 0 Total (men+women) from Fall 172 2005



### Integrated Postsecondary Education Data System 2006 - 07

Institution: Imperial Valley College (115861) (4) User ID: P61158611 Surveys Reports Help LogOut **Human Resources** Instructions 🙎 **Hide Menu** Part J - Fall Staff - Part-time non-professional staff Screening Qs NOTE: These data are optional this year. ▶ EAP Number of **part-time** staff by primary function/occupational activity, Salaries gender, and race/ethnicity FT IRPS - tenure As of November 1, 2006 ▶ FT IRPS FT by position Service/ Technical and Clerical and Skilled ▼ PT by position Maintenance Gender and race/ethnicity paraprofessionals secretarial crafts Professionals Men Non-professionals 0 0 0 Nonresident Alien Staff Summary New Hires Black, non-Hispanic 0 0 0 Survey Evaluation American Indian/Alaska 0 0 0 Native Asian/Pacific Islander 0 0 0 1 1 Hispanic 0 0 1 White, non-Hispanic Race/ethnicity unknown 0 0 0 Total men 1 1 0 2 Women Nonresident Alien 0 0 0 Black, non-Hispanic 0 0 American Indian/Alaska 0 0 0 Native 0 0 0 Asian/Pacific Islander Hispanic 6 0 White, non-Hispanic 0 0 0 0 Race/ethnicity unknown 0 0 **Total women** 1 6 0 0 Total (men+women) 2 7 0 2 Total from EAP 2 7 0 2 Total (men+women) from 3 8 Fall 2005 Invalid data type Edit explanation

Previous	Save	Save and Next	Next	Reset

# NCES

### NCES National Center for Education Statistics

### Integrated Postsecondary Education Data System 2006 - 07

Institution: Imperial Valley College (115861) (4) User ID: P61158611

Surveys	Reports		ools	Help	LogC	, ut	
		Human R	esources				
Hide Menu		Pa	art K - Fall Sta	ıff - Total nuı	mber of staff		
<ul><li>Screening Qs</li><li>EAP</li><li>Salaries</li><li>FT IRPS - tenure</li></ul>	Total number of	f staff by e	of Novem	t status, g	ender, and	race/et	thnicity
<ul><li>FT IRPS</li><li>FT by position</li></ul>	Gender and race/ethnicity	Full-time men	Full-time women	Part-time men	Part-time women	Total men	Total women
PT by position	Nonresident alien	1	1	2	1	3	women 2
▼ Staff Summary	Black, non-Hispanic	2	6	2	1	4	7
Total Employees New Hires	American Indian/Alaska Native Asian/Pacific	0	0	1	1	1	1
Survey Evaluation	<u>Islander</u>	4	4	2	2	6	(
	<u>Hispanic</u>	64	95	61	52	125	147
	White, non-Hispanic	73	73	40	31	113	104
	Race/ethnicity unknown	0	0	0	1	0	1
G	Grand total	144	179	108	89	252	268
	Grand total from Fall 2005	161	195	108	76	269	271
	🛕 Invalid data ty	pe 🔇 Fata	al error 🌗	Confirm or e	explain 🌗 🛭	Edit expl	anation
		Pt	revious	Next			

1 of 1 1/24/2007 4:09 PM

User ID: P61158611

# NCES National Center for Education Statistics

Institution: Imperial Valley College (115861) (4)

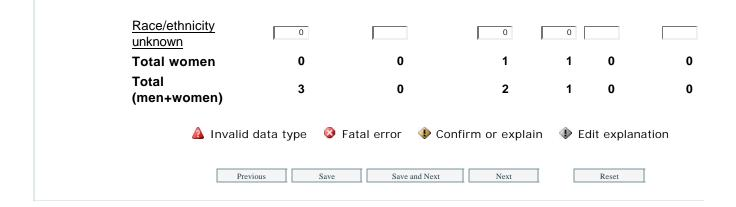
### Integrated Postsecondary Education Data System 2006 - 07

Surveys Reports Help LogOut **Human Resources** Part L - Fall Staff - New hires - Full-time instruction/research/public service staff -**Hide Menu** Instructions 🗓 **Faculty status** NOTE: These data are **optional** this year. Screening Qs ▶ EAP Number of full-time permanent new hires whose primary responsibility is Salaries instruction, research, and/or public service by faculty status, gender, FT IRPS - tenure and race/ethnicity FT IRPS (Hired full time between July 1 and October 31, 2006 and FT by position still on payroll of the institution as of November 1, 2006) PT by position Faculty status Staff Summary Not on tenure Without New Hires track/ faculty On tenure Total Gender and race/ethnicity **Tenured** no tenure **By** tenure status track system By position Men ▶ Totals Nonresident Alien 0 ► Survey Evaluation 0 0 Black, non-Hispanic American Indian/Alaska 0 0 Native Asian/Pacific Islander 0 0 Hispanic 2 4 6 7 White, non-Hispanic Race/ethnicity unknown 0 0 Total men 3 8 11 Women Nonresident Alien 0 Black, non-Hispanic 1 American Indian/Alaska 0 Native 0 0 Asian/Pacific Islander 0 2 2 Hispanic White, non-Hispanic 3 4 Race/ethnicity unknown 0 0 **Total women** 1 6 0 7 0 4 18 Total (men+women) 14 0 Confirm or explain Invalid data type Fatal error Edit explanation



### Integrated Postsecondary Education Data System 2006 - 07

User ID: P61158611 Institution: Imperial Valley College (115861) (4) Surveys Reports Help LogOut **Human Resources Hide Menu** Part L - Fall Staff - New hires - Full-time staff by position Instruction NOTE: These data are optional this year. Screening Qs Number of full-time permanent new hires by primary function/occupational activity ▶ EAP gender, and race/ethnicity Salaries FT IRPS -(Hired full time between July 1 and October 31, 2006 and tenure still on payroll of the institution as of November 1, 2006) ▶ FT IRPS Executive/ **Technical** Clerical FT by Gender and administrative/ professionals and and Skilled Service/ position race/ethnicity managerial (support/service) paraprofessionals secretarial crafts Maintenance PT by Men position Nonresident 0 0 0 Staff Alien Summary Black, New Hires 0 0 0 non-Hispanic Ву American tenure 0 Indian/Alaska 0 0 <sub>⊳</sub> By Native position Asian/Pacific ▶ Totals Islander Survey Evaluation Hispanic 1 White. 0 0 non-Hispanic Race/ethnicity 0 0 unknown Total men 3 0 1 0 0 0 Women Nonresident 0 0 Alien Black, 0 0 non-Hispanic American Indian/Alaska 0 0 0 Native Asian/Pacific 0 0 Islander 0 1 Hispanic White, 0 0 0 non-Hispanic



# NCES

### NCES National Center for Education Statistics

### Integrated Postsecondary Education Data System 2006 - 07

Institution: Imperial Valley College (115861) (4)

User ID: P61158611

Surveys	Reports	Tools	Help	LogOut			
	Hun	nan Resources					
Hide Menu	Part L - Fall Staff - New hires - Totals						
<ul><li>Screening Qs</li><li>EAP</li><li>Salaries</li><li>FT IRPS - tenure</li></ul>	Total number of	: These data are full-time permai race/eth	nent new hires	by gender and			
<ul><li>FT IRPS</li><li>FT by position</li><li>PT by position</li></ul>	•	e between July 1 of the institution	n as of Novem	ber 1, 2006)			
► Staff Summary  New Hires  Nonresident Alien	Nonresident Alien	Total me	n Total women  0 0	Total (men+women)  0			
By tenure	Black, non-Hispanic  American Indian/Alaska Na	ative	0 1 0	1			
► By position American Indian/Alaska Nation  ► Totals Asian/Pacific Islander		<u></u>	1 0	1			
Survey Hispanic White, non-Hispan	<u>Hispanic</u> White, non-Hispanic		<ul><li>5</li><li>4</li><li>9</li><li>4</li></ul>	9			
	Race/ethnicity unknown Grand total	•	0 0 5 9	0 24			
	Grantd total from Fall 2005		20 13	33			
	🛕 Invalid data type (	🤰 Fatal error 🌗 (	Confirm or explain	Edit explanation			
		Previous	Next				

1 of 1 1/24/2007 4:10 PM

### Integrated Postsecondary Education Data System 2006 - 07

Instit	ution: Imperial Valley	College (115861) (4)		User ID: P6115	8611
Surveys	Reports	Tools	Help	LogOut	
		Human Resource	S		
Hide Menu	Instructio	ns 🔃			
<ul><li>Screening Qs</li><li>EAP</li><li>Salaries</li></ul>	Were any staff m box below.	nembers difficult to c	ategorize? If so	o, please explain in th	ne
<ul> <li>FT IRPS - tenu</li> <li>FT IRPS</li> <li>FT by position</li> <li>PT by position</li> <li>Staff Summar</li> </ul>					
New Hires Survey Evaluation Survey evaluation		ype S Fatal error  Previous Save	Confirm or exp	elain	n

1 of 1 1/24/2007 4:10 PM